Macro Quarterly

For global professional / qualified / institutional clients and investors and US retail clients and investors. For marketing purposes.

Macroeconomic themes and tactical asset allocation opportunities **2Q2020** | UBS Asset Management



Evan Brown Head of Multi-Asset Strategy Investment Solutions



Ryan Primmer Head of Investment Solutions

Navigating the storm

- The COVID-19 spread, oil price collapse and broader illiquidity in fixed income and particularly credit markets has created a perfect storm for markets and the economy.
- As major economies essentially shut down for unknown durations to control the spread of COVID-19, pinpoint economic forecasts are unrealistic. Investors must think in terms of scenario-based outcomes as opposed to normal distributions.
- As part of this, investors should respect the potential for aggressive monetary, liquidity, regulatory and fiscal policy responses which can trigger sharp changes in the market narrative.
- These dynamics create extreme market volatility making market timing very difficult and prudent risk management essential. We prefer relative value to large market directional bets in the near term.
- Longer term investors should not lose sight of the big picture. Overall economic imbalances are much healthier than prior to the Great Financial Crisis of 2008/09.
- Expected returns for risk assets over the intermediate to longer term have increased as risk premiums have widened, reflecting near-term uncertainty.

The perfect storm

The spread of the coronavirus outside of China, oil price collapse and sharp tightening of financial conditions have put the global economy on the brink of recession. Whether or not the hit to the economy ends up meeting a formal definition of a recession, for markets it has felt like one. The 21% fall in equities over the 16 days through last Thursday rivals some of the biggest market crashes in history and the four-day widening of credit spreads from Monday through Thursday last week was even sharper than during the height of the Great Financial Crisis. All in, the S&P 500 had a max drawdown of 27% from its all-time high set on the 19th of February through Thursday, before a dramatic counter-trend surge in the final minutes of Friday's trading session erased much of Thursday's losses. Over recent months, Treasuries have held up their defensive properties (something we highlighted in our piece <u>US Treasuries: Overvalued but Valuable</u>) but were volatile in recent days given distress in the overall market. To state the obvious, overall cross-asset volatility is exceptionally high.

In addition to the humanitarian crisis that COVID-19 has caused, the necessary actions to slow down its spread inevitably trigger a sharp contraction in activity, with perhaps longer lasting hits to sentiment. Modern economies and markets haven't quite seen anything like this before, making it exceptionally difficult to determine the impact on economic and corporate fundamentals with confidence. Indeed, major economies are essentially coming to a sudden stop, the duration of which is unknown. Shutdowns for several weeks is one thing, but the longer this goes on, the greater the potential for a non-linear deterioration for households and businesses. As such, we are not operating in a normal distribution and we must think in terms of scenario-based outcomes with wide confidence intervals.



Exhibit 1: History of US equity market crashes

		16-day
Event	Date	change (%)
Wall Street Crash of 1929	10/29/1929	-33.6
Black Monday	10/19/1987	-31.3
End of Gold Standard	10/5/1931	-26.7
Lehman crisis	11/20/2008	-25.2
World War 2	5/21/1940	-24.6
COVID-19 outbreak	3/12/2020	-20.7
DotCom bubble	7/23/2002	-19.3
Post-WW2 demand shock	9/10/1946	-16.9
US debt downgrade	8/8/2011	-16.7
Great Financial Crisis	3/4/2009	-13.8
LTCM	8/5/1998	-8.7

Source: UBS-AM, Bank of America, Bloomberg as of March 2020.

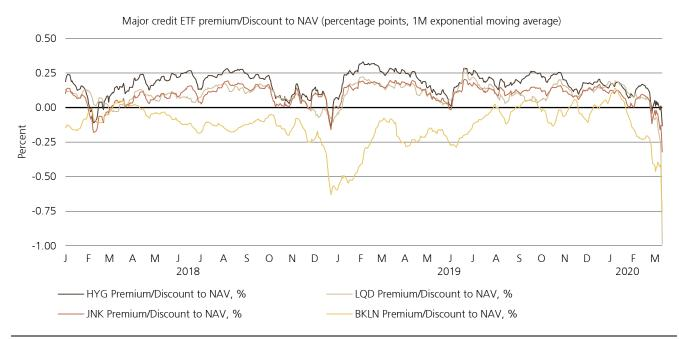
Aggravating the broader market impact has been a significant loss of liquidity in key areas of fixed income, notably in funding, Treasury and corporate debt markets. This is caused in part by financial intermediary retrenchment, post-crisis legislation leading to bank hoarding of reserves and limited corporate bond inventory held by dealers. As such, selling equity or credit ETFs has proven a liquid means for investors to de-risk when they have difficulty doing so in less liquid underlying markets. Note the significant discounts to Net Asset Value in some corporate bond ETFs illustrating the liquidity mismatch. Another concern is the perception that monetary policymakers have run out of ammunition to provide needed accommodation and stability in financial markets. With policy rates already near the effective lower bound across developed economies, fiscal policy must step in. Of course, this by definition involves the political process and is slower than monetary policy to decide upon and implement.

Respect the policy response

With all of the above commentary about what has gone wrong, it is important to emphasize risk assets have already adjusted sharply to the downside, reflecting many of the concerns noted. Equally important is that with market volatility so high, even the introduction of small policy moves can lead to powerful and dramatic reversals such as the one which coincided with President Trump's press conference late Friday afternoon. The policy measures announced were modest, but even just the hint of a game plan (following Wednesday evening's disappointing press conference) coincided with a stunning reversal in markets. Bottom line: given broad policy skepticism the markets can rally aggressively in response to even the hint of policy leadership.

And we would warn against counting out a mobilized monetary and fiscal response that in coordination could be quite powerful in arresting the downside. Central bankers still have the capability to provide a bridge until meaningful fiscal stimulus arrives. In addition to cutting rates to zero and expanding quantitative easing this past week, the Fed will not hesitate to reopen the variety of programs it unveiled during the financial crisis to improve funding conditions. The most powerful step the Fed can take (upon authorization of the U.S. Treasury Department) is to open up a version of the Term Asset-Backed Lending Facility (TALF). In 2009, this program provided non-recourse lending to entities pledging consumer ABS collateral. Conceivably in this new funding program, corporate debt could be pledged as collateral without mark to market or re-margining requirements. This would provide significant funding relief to banks and other owners of distressed corporate assets.

Exhibit 2: Credit ETFs trading at a meaningful discount to NAV



Source: UBS Asset Management, Bloomberg, Macrobond as of March 2020.

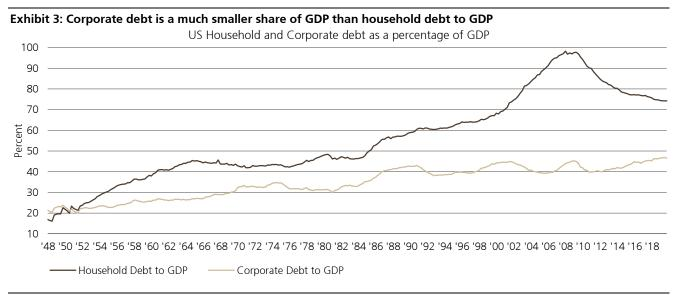
Elsewhere in the world, ECB President Lagarde had to walk back comments last week suggesting that it wasn't the ECB's job to narrow European government bond spreads. Since then, she and the ECB have gotten back on message and importantly stepped up purchases of Italian BTPs. Moreover, the ECB Governing Council offered significant regulatory relief to banks and increased the attractiveness for them to lend. The People's Bank of China continues to reduce reserve requirements on its banking system, ease regulatory constraints and maintain accommodative monetary policy. The UK and Canada have announced coordinated monetary and fiscal steps which give a signal of what is to come in other developed economies.

Indeed, there are signs that fiscal policy is gaining traction. China has been early to this, significantly stepping up infrastructure investment which can now properly get going as the country gets back to full capacity after the initial coronavirus shock. Germany, which has long been hesitant to engage in meaningful spending, has had made a clear pivot towards stimulus. This sets the tone for the rest of Europe, including loosening budget constraints across the region. The US response has been as divided and partisan as ever, but there are at least tentative signs of bipartisanship with Treasury Secretary Mnuchin and Democratic Speaker of the House Nancy Pelosi at the time of writing close to a deal on some incremental health and fiscal support. Much like the several TARP votes of 2008, market and economic stress may need to be the trigger to focus minds for a much larger fiscal package. One is still likely over coming weeks given the elevated stakes for all officials, though perhaps with not as much speed as households, businesses and markets would like. In the end though, individual politicians do not want to be seen as failing the public against a major health and economic threat in an election year. Overall the monetary and fiscal cavalry is mobilizing and it can be dangerous for investors to aggressively bet against them.

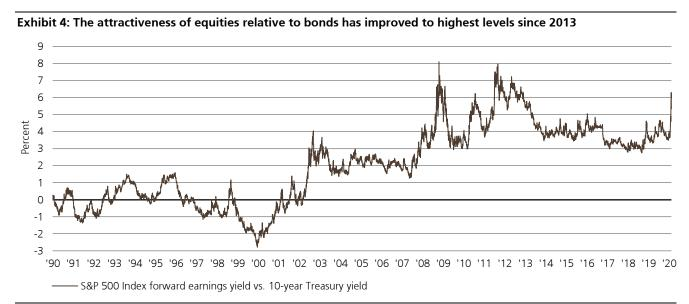
The bigger picture

We hear a number of references to the Great Financial Crisis in terms of the potential scale of drawdown in this period of financial market and economic stress. While some of the day to day price action is reminiscent of that period, it is important to keep perspective on underlying fundamentals. The depth of any recession is a function of the buildup in leverage prior to that recession and the need to retrench over a multi-guarter period. Households were significantly overleveraged and banks well under-capitalized heading into 2007-2008. The sharp deleveraging of both meant a much deeper and lasting recession. But today households and banks are in much healthier shape. Now, there is little question that after the longest economic cycle in history there has been some excessive risk-taking, reduction in credit quality and rise in leverage in the corporate sector. But the overall scale of necessary deleveraging does not come close to that which was necessary in the last recession. Scale matters here in terms of the danger of private sector debt in the economy. Nonfinancial corporate debt to GDP levels are much lower than households, which on a macro level have precautionary savings to cushion the blow to incomes. Note too that ultimately extremely low oil prices and interest rates will provide a powerful tailwind for developed economy consumers when the health and economic stresses ease somewhat.

If there is any 'good' news in any market sell-off like the one we are undergoing, it is that expected returns on risk assets improve going forward. Simple versions of the equity risk premium have widened out to more attractive levels, and low bond yields are not going away anytime soon. This provides opportunities in some risk assets for longer-term investors who are willing to endure near-term market volatility. This needs to be done with the awareness that timing the market is very difficult and keeping some risk powder dry to take advantage of potential further price dislocation in the short term is sensible in capturing these long-term returns.



Source: UBS Asset Management, Macrobond, Bloomberg. Data as of October 2019.



Source: UBS Asset Management, Macrobond as of 13 March 2020.

What we are doing

The still-accelerating number of coronavirus cases ex-China, shutting down of economic activity for unknown durations, financial market illiquidity, extreme market volatility and fluid policy responses mean we are managing overall beta risk carefully in the near term. As discussed earlier, economic outcomes are very uncertain and the combination of all the above factors will drive markets in unpredictable ways. Indeed, we see this environment as one more conducive to relative value trades than large outright bets on market directionality, for now. For example, we are overweight equities indices in China and Korea relative to developed economy equity markets. These Asian countries are closer to the end than the beginning of this health crisis and where we are seeing the

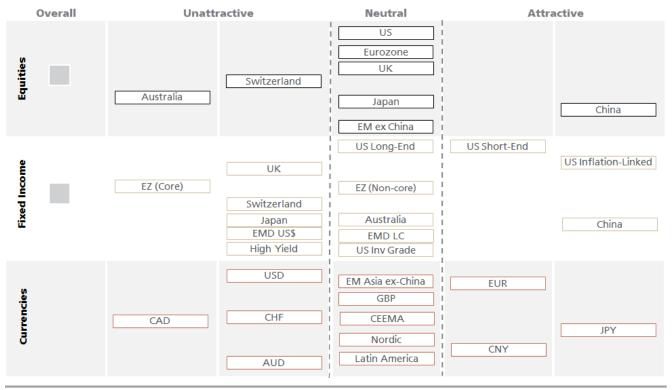
largest fiscal response. In fixed income, we continue to see value in long US Treasuries relative to German bunds, given more potential for long-term rates to fall in the US than in Europe. In FX the cheap, safe haven JPY continues to provide useful diversification across our portfolios while we seek out differentiated relative value opportunities across the world. More broadly, periods of market dislocation always provide unique opportunities which we in Investment Solutions and our colleagues across UBS Asset Management are laser focused on identifying and exploiting.

Beyond investing, we wish our clients and their families good health and peace of mind during this uniquely disruptive time in our communities.



Asset class attractiveness


The chart below shows the views of our Asset Allocation team on overall asset class attractiveness, as well as the relative attractiveness within equities, fixed income and currencies, as of 11 March 2020.



Source: UBS Asset Management Investment Solutions Macro Asset Allocation Strategy team as at 11 March 2020. Views, provided on the basis of a 3-12 month investment horizon, are not necessarily reflective of actual portfolio positioning and are subject to change.



Asset Class	Overall signal	UBS Asset Management's viewpoint
Global Equities		The coronavirus morphing into a global pandemic significantly decreases the attractiveness of equities in the short term. Global central banks are likely to shift to even looser policy, further fiscal policy announcements are expected and potentially tariff removals may calm markets. However, economic activity is facing a significant negative shock and the prospect of persistent levels of higher volatility over the next few months decreases the potential risk-adjusted return for global equities in the short term. We therefore remain focused on relative value opportunities within equities amid the market dislocation, rather than directional risk.
US Equities		— In our view, US equities trade at a premium relative to other markets due in part to an economy with still solid foundations and a lower exposure to global growth factors. Their more defensive sector decomposition should be a positive attribute during uncertain times but domestic political risk has increased. While fears about Bernie Sanders' progressive agenda have dissipated, headlines around the 2020 US presidential election and potentially major changes in US economic policy will likely still prompt bouts of volatility that disadvantage US equities over their international peers given their substantial valuation premium. With the coronavirus spreading across the US, there are meaningful threats to growth in the short term. We expect the Federal Reserve to turn to all parts of the monetary policy toolkit in the coming weeks in a bid to maintain supportive financial conditions. There is scope for limited fiscal stimulus too, although the timing is uncertain.
Ex-US Developed market Equities		– With the coronavirus spreading globally our conviction in the potential outperformance of ex-US stocks has diminished. Valuations may be attractive in a long-term context, but Europe and Japan are both more trade dependent and cyclical. Like the US, we expect monetary policy support in both regions but the short-term effectiveness of such stimulus in the face of the coronavirus is questionable. Major fiscal stimulus would be a more significant catalyst to a growth rebound and there are steps in the right direction, but the process may be slower than in other regions.
Emerging Markets (EM) Equities		– The stabilization of growth in China that we expect is likely to be positive for wider Emerging Markets. But we believe it is clearly more positive for emerging Asia (ex Japan), where the coronavirus is closer to its peak, than Latin America. Korea, Hong Kong and China (see below) are the markets that have the most fiscal headroom and have already announced using fiscal stimulus to mitigate against the risks to growth. These markets were also among the first to sell off due to the coronavirus and first to experience risk asset deterioration.
China Equities	•	– Ironically, we believe that China stands as somewhat of a safe haven from broader global coronavirus concerns. Notwithstanding short-term risks to reported earnings from reduced intra-Asia tourism and consumption, we remain positive on China as policy measures continue to cushion the economy. The Chinese authorities have shown themselves willing and able to provide additional monetary, fiscal and regulatory support to help smooth the rebalancing of the Chinese economy ongoing developments. International capital should increasingly flow into Chinese assets following the inclusion of onshore Chinese equities in MSCI's widely followed EM equity indices.
Global Duration		— Given the coronavirus induced slowdown global duration continues to play an important role in hedging downside risks. With the breakdown of OPEC+ talks and concerns about US corporate debt the slowdown is likely to be more severe than we originally thought. With monetary policy likely to remain loose even in the face of improving data, we see developed-world nominal yield curves steepening. The combination of still high inflation and much lower growth prospects makes inflation-linked bonds particularly attractive.



Asset Class	Overall signal	UBS Asset Management's viewpoint
US Bonds		 We believe that US Treasuries will remain the world's primary safe haven amid downside risks to growth. With the Fed cutting rates to zero in response to tightened financial conditions, there is scope for the nominal US Treasury curve to steepen.
Ex-US Developed-market Bonds	•	 In aggregate, we see ex-US developed market sovereign bonds as unattractive. The ECB and BoJ have committed to low rates for some time, limiting attractiveness of these markets. Upcoming fiscal stimulus measures in Japan and Europe and modest cyclical easing in Europe may also contribute to higher ex-US yields.
US Investment Grade (IG) Corporate Debt		 Given the large proportion of fixed income markets with a negative yield, we believe that US IG is slightly more attractive in relative terms. However, the risk of a US recession and the potential for a large number of "fallen angels" is increasing.
US High Yield Bonds	•	– The oil price collapse and its impact on the highly levered energy sector risks further deterioration to the broader HY complex. Despite sharp widening of credit spreads, we do not see credit as yet pricing in a full default cycle which is more than possible given heightened recession risks. We are cautious on credit as well due to underlying liquidity concerns in the market.
Emerging Markets Debt US dollar Local currency	:	– Given the coronavirus induced slowdown, the breakdown of OPEC+ talks, and concerns about US corporate debt the slowdown is likely to be more severe than we originally thought. Elevated risk aversion tends to spread to EM assets as well and EM local and hard currency debt are no exception. For now we are cautious on emerging markets though valuations are approaching attractive levels once the global economy stabilizes.
Chinese Bonds		 Chinese bonds have the highest nominal yields among the 10 largest fixed income markets globally and have delivered the highest risk-adjusted returns of this group over the last 5 and 10 years. We believe that slowing economic growth, and inclusions to global bond market indices should continue to push yields down during the next 3-12 months.
Currency		The coronavirus pandemic has introduced meaningful downside risks to global growth. The negative commodity demand shock which this injected has been exacerbated by a crude oil supply shock from Saudi Arabia. Thus, cyclical and commodity-sensitive currencies face significant headwinds in this environment. An aggressive policy response from the Fed may eventually cause the USD to weaken from its overvalued perch, but in the near term, financial stress will keep reserve and safe haven currencies bid. Elsewhere, China's strict quarantine measures and demand stimulus should serve as tailwinds for the CNY as well as regional economies supplying Chinese domestic demand.

Source: UBS Asset Management. As of 11 March 2020. Views, provided on the basis of a 3-12 month investment horizon, are not necessarily reflective of actual portfolio positioning and are subject to change.

A comprehensive solutions provider

UBS Asset Management Investment Solutions manages USD 130 billion (as of 31 December 2019). Our 100+ Investment Solutions professionals leverage the depth and breadth of UBS's global investment resources across regions and asset classes to develop solutions that are designed to meet client investment challenges. Investment Solutions' macro-economic and asset allocation views are developed with input from portfolio managers globally and across asset classes.

For more information, contact your UBS Asset Management representative or your financial advisor.

For marketing and information purposes by UBS. For global professional / qualified / institutional clients and investors and US retail clients and investors.

This document does not replace portfolio and fund-specific materials. Commentary is at a macro or strategy level and is not with reference to any registered or other mutual fund.

Americas

The views expressed are a general guide to the views of UBS Asset Management as of March 2020. The information contained herein should not be considered a recommendation to purchase or sell securities or any particular strategy or fund. Commentary is at a macro level and is not with reference to any investment strategy, product or fund offered by UBS Asset Management. The information contained herein does not constitute investment research, has not been prepared in line with the requirements of any jurisdiction designed to promote the independence of investment research and is not subject to any prohibition on dealing ahead of the dissemination of investment research. The information and opinions contained in this document have been compiled or arrived at based upon information obtained from sources believed to be reliable and in good faith. All such information and opinions are subject to change without notice. Care has been taken to ensure its accuracy but no responsibility is accepted for any errors or omissions herein. A number of the comments in this document are based on current expectations and are considered "forward-looking statements." Actual future results, however, may prove to be different from expectations. The opinions expressed are a reflection of UBS Asset Management's best judgment at the time this document was compiled, and any obligation to update or alter forward-looking statements as a result of new information, future events or otherwise is disclaimed. Furthermore, these views are not intended to predict or guarantee the future performance of any individual security, asset class or market generally, nor are they intended to predict the future performance of any UBS Asset Management account, portfolio or fund.

EMEA

The information and opinions contained in this document have been compiled or arrived at based upon information obtained from sources believed to be reliable and in good faith, but is not guaranteed as being accurate, nor is it a complete statement or summary of the securities, markets or developments referred to in the document. UBS AG and / or other members of the UBS Group may have a position in and may make a purchase and / or sale of any of the securities or other financial instruments mentioned in this document. Before investing in a product please read the latest prospectus carefully and thoroughly. Units of UBS funds mentioned herein may not be eligible for sale in all jurisdictions or to certain categories of investors and may not be offered, sold or delivered in the United States. The information mentioned herein is not intended to be construed as a solicitation or an offer to buy or sell any securities or related financial instruments. Past performance is not a reliable indicator of future results. The performance shown does not take account of any commissions and costs charged when subscribing to and redeeming units. Commissions and costs have a negative impact on performance. If the currency of a financial product or financial service is different from your reference currency, the return can increase or decrease as a result of currency fluctuations. This information pays no regard to the specific or future investment objectives, financial or tax situation or particular needs of any specific recipient. The details and opinions contained in this document are provided by UBS without any guarantee or warranty and are for the recipient's personal use and information purposes only. This document may not be reproduced, redistributed or republished for any purpose without the written permission of UBS AG. This document contains statements that constitute "forward-looking statements", including, but not limited to, statements relating to our future business development. While these forward-looking statements represent our judgments and future expectations concerning the development of our business, a number of risks, uncertainties and other important factors could cause actual developments and results to differ materially from our expectations.

UK

Issued in the UK by UBS Asset Management (UK) Ltd. Authorised and regulated by the Financial Conduct Authority.

ΔΡΔα

This document and its contents have not been reviewed by, delivered to or registered with any regulatory or other relevant authority in APAC. This document is for informational purposes and should not be construed as an offer or invitation to the public, direct or indirect, to buy or sell securities. This document is intended for limited distribution and only to the extent permitted under applicable laws in your jurisdiction. No representations are made with respect to the eligibility of any recipients of this document to acquire interests in securities under the laws of your jurisdiction. Using, copying, redistributing or republishing any part of this document without prior written permission from UBS Asset Management is prohibited. Any statements made regarding investment performance objectives, risk and/or return targets shall not constitute a representation or warranty that such objectives or expectations will be achieved or risks are fully disclosed. The information and opinions contained in this document is based upon information obtained from sources believed to be reliable and in good faith but no responsibility is accepted for any misrepresentation, errors or omissions. All such information and opinions are subject to change without notice. A number of comments in this document are based on current expectations and are considered "forward-looking statements". Actual future results may prove to be different from expectations and any unforeseen risk or event may arise in the future. The opinions expressed are a reflection of UBS Asset Management's judgment at the time this document is compiled and any obligation to update or alter forwardlooking statements as a result of new information, future events, or otherwise is disclaimed. You are advised to exercise caution in relation to this document. The information in this document does not constitute advice and does not take into consideration your investment objectives, legal, financial or tax situation or particular needs in any other respect. Investors should be aware that past performance of investment is not necessarily indicative of future performance. Potential for profit is accompanied by possibility of loss. If you are in any doubt about any of the contents of this document, you should obtain independent professional advice.

Australia

This document is provided by UBS Asset Management (Australia) Ltd, ABN 31 003 146 290 and AFS License No. 222605.

China

The securities may not be offered or sold directly or indirectly in the People's Republic of China (the "PRC"). Neither this document or information contained or incorporated by reference herein relating to the securities, which have not been and will not be submitted to or approved/verified by or registered with the China Securities Regulatory Commission ("CSRC") or other relevant governmental authorities in the PRC pursuant to relevant laws and regulations, may be supplied to the public in the PRC or used in connection with any offer for the subscription or sale of the Securities in the PRC. The securities may only be offered or sold to the PRC investors that are authorized to engage in the purchase of Securities of the type being offered or sold. PRC investors are responsible for obtaining all relevant government regulatory approvals/licenses, verification and/or registrations themselves, including, but not limited to, any which may be required from the CSRC, the State Administration of Foreign Exchange and/or the China Banking Regulatory Commission, and complying with all relevant PRC regulations, including, but not limited to, all relevant foreign exchange regulations and/or foreign investment regulations.

Hong Kong

This document and its contents have not been reviewed by any regulatory authority in Hong Kong. No person may issue any invitation, advertisement or other document relating to the Interests whether in Hong Kong or elsewhere, which is directed at, or the contents of which are likely to be accessed or read by, the public in Hong Kong (except if permitted to do so under the securities laws of Hong Kong) other than with respect to the Interests which are or are intended to be disposed of only to persons outside Hong Kong or only to "professional investors" within the meaning of the Securities and Futures Ordinance (Cap. 571) and the Securities and Futures (Professional Investor) Rules made thereunder.

Japan

This document is for informational purposes only and is not intended as an offer or a solicitation to buy or sell any specific financial products, or to provide any investment advisory/management services.

Korea

The securities may not be offered, sold and delivered directly or indirectly, or offered or sold to any person for re-offering or resale, directly or indirectly, in Korea or to any resident of Korea except pursuant to the applicable laws and regulations of Korea, including the Capital Market and Financial Investment Business Act and the Foreign Exchange Transaction Law of Korea, the presidential decrees and regulations thereunder and any other applicable laws, regulations or rules of Korea. UBS Asset Management has not been registered with the Financial Services Commission of Korea for a public offering in Korea nor has it been registered with the Financial Services Commission for distribution to non-qualified investors in Korea.

Malaysia

This document is sent to you, at your request, merely for information purposes only. No invitation or offer to subscribe or purchase securities is made by UBS Asset Management as the prior approval of the Securities Commission of Malaysia or other regulatory authorities of Malaysia have not been obtained. No prospectus has or will be filed or registered with the Securities Commission of Malaysia.

Singapore

This document has not been registered with the Monetary Authority of Singapore pursuant to the exemption under Section 304 of the SFA. Accordingly, this document may not be circulated or distributed, nor may the Securities be offered or sold, whether directly or indirectly, to any person in Singapore other than (i) to an institutional investor pursuant to Section 304 of the SFA.

Taiwan

This document and its contents have not been reviewed by, delivered to or registered with any regulatory or other relevant authority in the Republic of China (R.O.C.). This document is for informational purposes and should not be construed as an offer or invitation to the public, direct or indirect, to buy or sell securities. This document is intended for limited distribution and only to the extent permitted under applicable laws in the Republic of China (R.O.C.). No representations are made with respect to the eligibility of any recipients of this document to acquire interests in securities under the laws of the Republic of China (R.O.C.).

Source for all data and charts (if not indicated otherwise): UBS Asset Management.



© UBS 2020. The key symbol and UBS are among the registered and unregistered trademarks of UBS. All rights reserved. AMMA-3388 03/20 www.ubs.com/am

