


Diversifying with Hedge Funds

Adding hedge funds to a traditional asset allocation



A path worth considering

Why alternatives may be key components to a diversified portfolio



In seeking attractive returns over time, while still placing a priority on attempting to limit losses, investors may want to consider alternative investments.¹

The challenge

We believe investors should consider further diversifying their traditional stock and bond portfolios in an effort to improve risk-adjusted returns.

In the transition from the long period of low interest rates, low inflation and a generally stable geopolitical landscape, we believe that investors should reconsider the traditional 60/40² asset allocation model. Particular focus is on "the higher for longer" environment, driven primarily by higher inflation that has called into question the role of core fixed income exposures. There is data to suggest elevated correlations between equities and fixed income during periods of elevated inflation.³, therefore investors may want to contemplate varied options that may have the potential to achieve more stable outcomes.

Stocks have offered relatively attractive long-term returns, but...

- Historically, they are more volatile than some investors may be comfortable with
- After the "lost decade," 4 many investors remain cautious toward equities

A solution

A hedge fund portfolio is an actively managed portfolio of hedge funds⁵, which can potentially serve as a diversifier to a traditional stock and bond portfolio.

Relative to traditional, long-only investments, hedge fund portfolios may:

- Rely less on favorable stock and bond markets for potentially attractive client outcomes
- Are designed to seek comparatively lower volatility and more consistent returns
- Prioritize the objective of loss avoidance
- Offer a variety of risk/return profiles



¹ Alternative investments are a class of assets and strategies that, when used effectively, have the potential to help lower your overall portfolio risk, improve diversification and possibly help enhance returns, even in periods of market stress. This can include any investment beyond the traditional long-only investments such as stocks and bonds. See chart on page 6 for types of Alternative Investments. You must be a qualified investor to invest in a hedge fund portfolio.

² The 60/40 asset allocation model refers to a split of 60% of a portfolio allocated to equities and 40% to bonds.

³ Based on data as of September 2023. Morningstar Direct, Macrobond. Analysis by UBS Asset Management.

⁴ The "lost decade" refers to the time period between January 2000 to December 2009.

⁵ When "Hedge fund portfolios" are mentioned in the context of this brochure, the term may be broadly expanded to encompass fund of hedge fund portfolios, or any funds which benchmark to the HFRI Fund Weighted Composite Index.

Seeking to mitigate risk while participating on the upside

Hedge fund portfolios provide a balance between the performance and volatility of equities and bonds

Hedge funds versus global equities and bonds

	1 Year	3 Years		5 Years		10 Years		Since 1990	
	Return*	Return*	Volatility	Return*	Volatility	Return*	Volatility	Return*	Volatility
HFRI Fund Weighted Composite Index	7.53%	4.32%	5.44%	7.00%	7.68%	4.54	6.15%	9.01%	6.72%
FTSE US Broad Investment – Grade Bond Index	5.63%	-3.40%	7.28%	1.12%	6.20%	1.81%	4.79%	5.16%	4.13%
MSCI World Total Return – Net USD	23.81%	7.27%	16.99%	12.81%	18.26%	8.60%	14.98%	7.06%	15.25%


Source: UBS Hedge Fund Solutions, Bloomberg. As of 31 December 2023.

*Returns are given as Annualized Returns

PAST PERFORMANCE IS NOT INDICATIVE OF FUTURE RESULTS

A diversified portfolio that includes exposure to hedge funds might experience lower volatility compared to global equities, as indicated by the HFRI Fund Weighted Composite Index consistently demonstrating lower volatility than the MSCI World Total Return Index in both short and long-term scenarios. Furthermore, the historical volatility of the HFRI Fund Weighted Composite Index has closely aligned with the FTSE US Broad Investment Grade Bond Index, but notably outperformed in the past 3, 5, and 10 years. However, the historical return of hedge funds has underperformed compared to equities.

Investors considering to reduce portfolio volatility may wish to explore hedge funds, even during periods of market stress.





Potential to minimize risk

Historically, hedge fund portfolios often sought to limit losses relative to equities

Hedge fund portfolios do not always produce positive returns. But, a comparison of the historical monthly returns of hedge fund portfolios (as represented by the HFRI Fund Weighted Composite Index) versus global equities (as represented by the MSCI World Total Return Index) indicates that, generally, hedge fund portfolio declines weren't as severe or as frequent.

Global E	quities: iv	/ISCI Wor	ld Total R	eturn Ind	dex								
	Jan	Feb	Mar	Apr	May	Jun	Jul	Aug	Sep	Oct	Nov	Dec	YTD
2023	7.1	-2.4	3.2	1.8	-0.9	6.1	3.4	-2.4	-4.3	-2.9	9.4	4.9	23.8
022	-5.3	-2.5	2.8	-8.3	0.2	-8.6	8.0	-4.1	-9.3	7.2	7.0	-4.2	-17.7
021	-1.0	2.6	-3.3	4.7	1.4	1.5	1.8	2.5	-4.2	5.7	-2.2	4.3	21.8
020	-0.6	-8.5	-13.2	10.9	4.8	2.6	4.8	6.7	-3.5	-3.1	12.8	4.2	15.9
019	7.8	3.0	1.3	3.6	-5.8	6.6	0.5	-2.0	2.1	2.5	2.8	3.0	27.7
018	5.3	-4.1	-2.2	1.2	0.6	-0.1	3.1	1.2	0.6	-7.3	1.1	-7.6	-8.7
017	2.4	2.8	1.1	1.5	2.1	0.4	2.4	0.1	2.2	1.9	2.2	1.4	22.4
016		-0.7	6.8	1.6	0.6	-1.1	4.2	0.1	0.5	-1.9	1.4	2.4	7.5
015	-1.8	5.9	-1.6	2.4	0.3	-2.3	1.8		-3.7	7.9	-0.5	-1.8	-0.9
014	-3.7	5.0	0.1	1.0	2.0	1.8	-1.6	2.2	-2.7	0.7	2.0	-1.6	4.9
013	5.1	0.2	2.3	3.2	0.0	-2.5	5.3	-2.1	5.0	3.9	1.8	2.1	26.7
2012	5.0	4.9	1.3	-1.1		5.1	1.3	2.5	2.8	-0.7	1.3	1.9	15.8
011	2.3	3.5	-1.0	4.3	-2.1	-1.6	-1.8			10.3	-2.4	-0.1	
010		1.4	6.2	0.0		-3.4	8.1	-3.7	9.3	3.7	-2.2	7.4	11.8
009			7.5	11.2	9.1	-0.5	8.5	4.1	4.0	-1.8	4.1	1.8	30.0
800		-0.6	-1.0	5.3	1.5		-2.4	-1.4				3.2	
007	1.2	-0.5	1.8	4.4	2.8	-0.8	-2.2	-0.1	4.8	3.1		-1.3	9.0
006	4.5	-0.2	2.2	3.0	-3.4	0.0	0.6	2.6	1.2	3.7	2.5	2.0	20.1
005	-2.3	3.2	-1.9	-2.2	1.8	0.9	3.5	0.8	2.6	-2.4	3.3	2.2	9.5
004	1.6	1.7	-0.7	-2.1	0.9	2.1	-3.3	0.4	1.9	2.5	5.3	3.8	14.7
003	-3.1	-1.8	-0.3	8.9	5.7	1.7	2.0	2.2	0.6	5.9	1.5	6.3	33.1
002	-3.0	-0.9	4.4	-3.4	0.2			0.2		7.4	5.4		
001	1.9			7.4	-1.3	-3.2	-1.3			1.9	5.9	0.6	
000		0.3	6.9		-2.5	3.4	-2.8	3.2		-1.7		1.6	
999	2.2	-2.7	4.2	3.9	-3.7	4.7	-0.3	-0.2	-1.0	5.2	2.8	8.1	24.9
998	2.8	6.8	4.2	1.0	-1.3	2.4	-0.2		1.8	9.0	5.9	4.9	24.3
997	1.2	1.1	-2.0	3.3	6.2	5.0	4.6		5.4		1.8	1.2	15.8
996	1.8	0.6	1.6	2.3	0.1	0.5	-3.6	1.1	3.9	0.7	5.6	-1.6	13.5
995	-1.5	1.4	4.8	3.5	0.8	-0.1	5.0	-2.3	2.9	-1.6	3.5	2.9	20.7
994	6.6	-1.3	-4.3	3.1	0.2	-0.3	1.9	3.0	-2.7	2.8	-4.4	0.9	5.1
993	0.3	2.3	5.8	4.6	2.3	-0.9	2.0	4.6	-1.9	2.7	-5.7	4.9	22.5
992	-1.9	-1.8	-4.7	1.4	4.0	-3.4	0.2	2.4	-1.0	-2.7	1.8	0.8	-5.2
991	3.6	9.2	-3.0	0.8	2.2	-6.2	4.7	-0.4	2.6	1.6	-4.4	7.3	18.3
990	-47	-43	-6.1	-1 5	10.5	-0.7	0.9	-9.4	-10.6	93	-1 7	2.1	-17 (

The bottom line: By seeking to perform consistently, reduce volatility and provide returns that offer low correlation to the markets, a hedge fund portfolio may help investors to weather equity market declines.

Hedge fu	und portfo	olios: HFR	I Fund W	eighted (Composite	Index							
	Jan	Feb	Mar	Apr	May	Jun	Jul	Aug	Sep	Oct	Nov	Dec	YTD
2023	2.7	-0.6	-0.8	0.2	-0.2	2.1	1.8	-0.7	-0.7	-1.6	2.6	2.6	7.5
2022	-2.0	-0.1	1.2	-1.4	-0.5	-2.9	1.3	0.5	-2.4	1.4	1.2	-0.3	
2021	1.2	3.7	0.8	2.2	1.3	0.5	-0.9	0.8	-0.2	1.3	-2.0	1.2	10.2
2020	-0.5	-2.3		4.5	2.4	2.0	3.0	2.4	-0.9	0.2	5.9	4.6	11.8
2019	3.5	1.3	0.6	1.3	-1.9	2.3	0.4	-0.8	-0.2	0.6	1.1	1.9	10.5
2018	2.3	-1.8	-0.5	0.4	0.9	-0.4	0.5	0.3	-0.3	-3.2	-0.4	-2.5	
2017	1.2	0.9	0.4	0.5	0.2	0.3	1.1	0.5	0.7	1.0	0.5	1.0	8.6
2016	-2.6	0.0	2.1	1.0	0.4	0.4	1.9	0.4	0.7	-0.6	0.8	1.0	5.4
2015	0.0	1.9	0.4	1.0	0.6	-1.2	-0.5	-2.4	-1.4	1.7	0.2	-1.1	-1.1
2014	-0.5	2.0	-0.3	-0.2	0.9	1.3	-0.6	1.3	-0.9	-0.4	0.8	-0.2	3.0
2013	2.5	0.1	1.0	0.6	0.5	-1.5	1.3	-0.7	1.6	1.5	0.9	1.0	9.1
2012	2.8	2.1	-0.2	-0.5	-2.6	0.3	0.9	0.8	1.3	-0.4	0.4	1.4	6.4
2011	0.4	1.2	0.1	1.5	-1.2	-1.2	0.2	-3.2	-3.9	2.7	-1.4	-0.5	
2010	-0.8	0.7	2.5	1.2	-2.9	-1.0	1.6	-0.1	3.5	2.1	0.2	3.0	10.3
2009	-0.1	-1.2	1.7	3.6	5.2	0.3	2.5	1.3	2.8	-0.2	1.5	1.3	20.0
2008	-2.7	1.5	-2.2	1.6	1.9	-1.3	-2.3	-1.4			-2.7	0.1	
2007	1.1	0.7	1.0	1.8	2.0	0.7	0.1	-1.5	2.7	2.9	-2.2	0.5	10.0
2006	3.5	0.5	2.0	1.9	-1.6	-0.2	-0.2	1.0	0.2	1.8	2.1	1.5	12.9
2005	-0.2	1.8	-0.9	-1.5	1.0	1.6	2.3	0.8	1.9	-1.4	1.7	1.8	9.3
2004	2.0	1.2	0.5	-1.5	-0.3	0.8	-1.0	0.1	1.7	0.8	2.8	1.7	9.0
2003	0.7	0.0	0.1	2.6	3.6	1.4	1.3	1.8	1.2	2.5	1.1	1.9	19.6
2002	0.5	-0.7	1.9	0.3	0.0	-1.9	-2.9	0.5	-1.5	0.6	2.1	-0.2	-1.5
2001	3.4	-2.2	-1.6	2.0	1.2	0.3	-0.8	-0.4	-2.8	2.0	2.0	1.7	4.6
2000	0.6	6.2	0.9	-2.9	-2.0	3.7	-0.6	3.8	-1.2	-1.8	-3.5	2.1	5.0
1999	2.2	-1.3	3.1	4.5	0.7	3.6	0.5	0.0	0.2	1.6	5.1	7.7	31.3
1998	-0.7	3.3	3.0	1.0	-2.1	-0.1	-0.8		0.7	1.2	3.7	2.8	2.6
1997	3.2	1.0	-1.6	-0.1	4.4	2.7	3.9	0.3	3.7	-1.5	-0.9	0.9	16.8
1996	2.9	1.2	1.5	4.0	3.1	0.2	-2.1	2.3	2.1	1.0	2.1	1.3	21.1
1995	-0.2	1.3	1.7	2.1	1.7	2.5	3.2	2.2	2.0	-0.7	1.9	2.1	21.5
1994	2.5	-0.6	-1.5	-0.6	0.7	0.3	1.4	2.5	0.9	0.0	-1.3	-0.1	4.1
1993	2.3	1.3	3.1	1.5	2.6	2.6	2.1	2.9	1.6	3.2	0.2	3.9	30.9
1992	3.8	2.1	0.6	0.3	1.8	-0.4	2.1	-0.3	1.9	2.1	2.8	2.5	21.2
1991	2.6	4.0	5.0	1.3	2.0	0.4	2.6	2.1	2.3	1.8	0.3	4.0	32.2
1990	-2.1	1.5	3.2	0.0	3.1	2.1	1.5	-3.5	-2.0	0.0	0.8	1.4	5.8



Indicates returns equal to or in excess of -4.0%. Source: UBS Hedge Fund Solutions, Bloomberg, HFRI. MSCI World Total Return Index, HFRI Fund Weighted Composite Index. The chart displayed above is intended solely for illustrative purposes. The indices shown are not intended to track each other as they follow different investment strategies/programs, and different results over similar periods can be expected. The use of indices is for illustrative purposes only. See endnotes for index descriptions. **PAST PERFORMANCE IS NOT INDICATIVE OF FUTURE RESULTS.**

3

Help participate and protect

Hedge fund portfolios seek to participate on the upside and have the potential to protect on the downside of equities



A look at the three worst drawdown periods

(January 1990-December 2023)

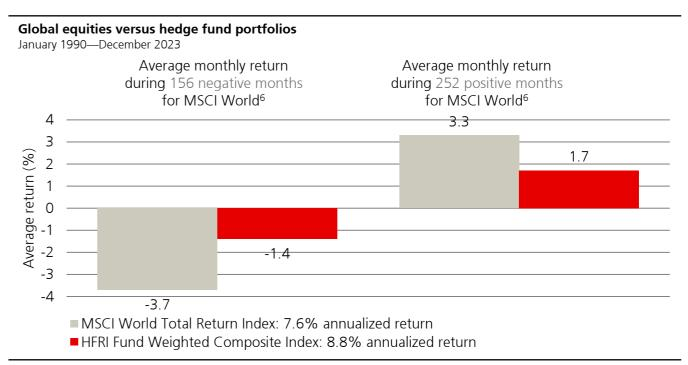
(Juliadiy 1990 December 2029)		
	Global Equities (%)	Hedge fund portfolios (%)
Worst drawdown (11/07—2/09)	-54.0	-23.5
Second worst drawdown (4/00—9/02)	-46.8	-1.5
Third worst drawdown (1/90—9/90)	-24.3	3.8

When you look at the three largest drawdowns experience by global equities over the past 30 years those periods weren't nearly as difficult to endure for hedge fund portfolios.

Source: UBS Hedge Fund Solutions, Bloomberg.

The table above shows the three worst drawdowns for global equities and how hedge fund portfolios performed during the same time periods, from January 1990 through December 2023. For global equities, the three worst drawdowns occurred in 2009 (November 2007—February 2009), 2002 (April 2000—September 2002) and 1990 (January 1990—September 1990). Hedge fund portfolios = HFRI Fund Weighted Composite Index. Global equities = MSCI World Trade Index.

Historically, hedge funds have sought to preserve capital during down months for equities while attempting to benefit from some of the gain in up months.



Source: UBS Hedge Fund Solutions, Bloomberg.



⁶ The left side of the graph depicts the average monthly return for both indices during the 156 negative months for the MSCI World Total Return Index. The right side of the graph depicts the average monthly return during the 252 positive months for the MSCI World Total Return Index. Based on USD total returns from January 1990 through December 2023. **PAST PERFORMANCE IS NOT INDICATIVE OF FUTURE RESULTS.** The indices are for illustrative purposes only. See endnotes for further information and for index descriptions.

Potential for a smoother ride

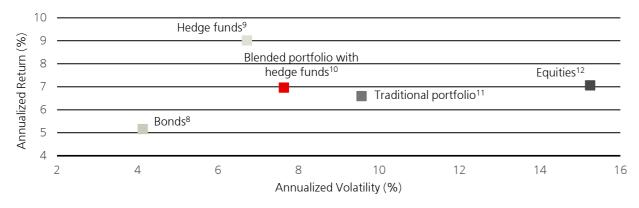
Hedge fund portfolios may help navigate volatile markets

By adding hedge fund portfolios to a traditional stock/bond portfolio, investors have the potential to increase their returns and reduce the volatility in their portfolio. An investment in a broad-based multi-strategy hedge fund portfolio offers investors even further diversification⁷ and may help mitigate volatility.

The chart below shows how a blended portfolio with a 20% allocation to hedge fund portfolios reduces volatility and can increase long-term performance in comparison to a more traditional portfolio allocation without hedge fund portfolios.

Adding hedge fund portfolios to a traditional portfolio

Annualized risk/return (January 1990—December 2023)



Source: UBS Hedge Fund Solutions, Bloomberg.

PAST PERFORMANCE IS NOT INDICATIVE OF FUTURE RESULTS

- 7 Diversification neither assures a profit nor protects against loss in declining markets.
- 8 FTSE US Broad Investment-Grade Index
- 9 HFRI Fund Weighted Composite Index
- 10 40% FTSE US Broad Investment-Grade Index, 40% MSCI World Total Return Index, 20% HFRI Fund Weighted Composite Index.
- 11 40% FTSE US Broad Investment-Grade Index, 60% MSCI World Total Return Index.
- 12 MSCI World Total Return Index.



Performance and volatility

Traditional portfolio vs. hedge fund portfolios (January 1990—December 2023)

	Traditional portfolio ¹¹ (%)	Blended portfolio with hedge funds ¹⁰ (%)
Annualized return	6.59	6.96
Annualized volatility	9.57	7.64

For over two decades, hedge fund portfolios have had similar performance to the traditional portfolio and have accomplished this with much less risk.

Source: UBS Hedge Fund Solutions, Bloomberg.

PAST PERFORMANCE IS NOT INDICATIVE OF FUTURE RESULTS.



5

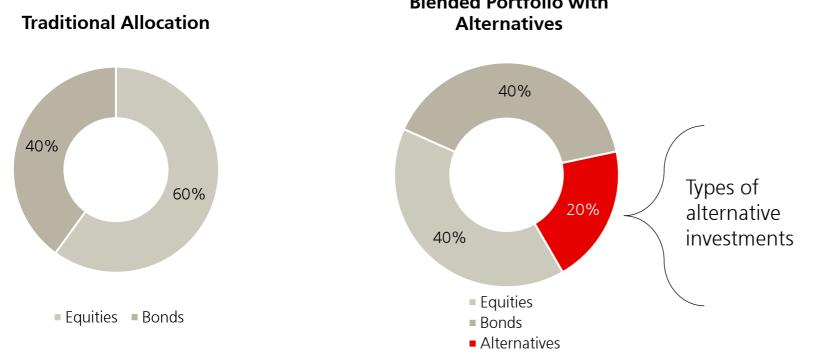
Piece of the pie

Where do hedge fund portfolios fit in the investment universe?

Consider diversifying your asset allocation

The old asset allocation framework, which included stocks and bonds, may benefit from the inclusion of alternative investments. More specifically, investors can seek hedge fund portfolios.

Consider hedge fund portfolios as your core allocation to alternatives. Please consult with your financial advisor regarding your own circumstances.





Real Estate

Managed Futures

Hedge Funds

Private Equity



Note: For illustrative purposes only.

Asset allocation neither assures profit nor protects against loss in declining markets.



Index definitions:

- **The HFRI Fund of Funds Composite Index** is an equally weighted performance index broken down into 37 different categories by strategy. There is no required asset-size minimum for fund inclusion in the HFRI and there is no required length of time a fund must be actively trading before inclusion in the HFRI.
- **The MSCI World Total Return Index (Net) USD** uses the same methodology as the MSCI World Index, which is a free-float-weighted equity index including developed world markets; however, the Total Return Index also includes reinvestment of net dividends. Indices with net dividends approximates the minimum possible dividend reinvestment by using a dividend minus tax credit calculation the dividend is reinvested after subtracting withholding taxes retained at the source for foreigners who do not benefit from a double taxation treaty. The index performance has been translated into the feeder currency using the applicable daily currency exchange rate from Bloomberg.
- The HFRI Fund Weighted Composite Index is a global, equally weighted index of over 1,400 single-manager funds that report performance statistics to HFR. Constituent funds report monthly performance net of all fees in US dollar and have a minimum of USD 50 million under management or a twelve month track record and active performance. The HFRI Fund Weighted Composite Index does not include funds of hedge funds.

Strategy definition:

- Volatility is measured using the standard deviation. The standard deviation is a statistical measure of the degree to which an individual value in a probability distribution tends to vary from the mean of the distribution. The greater the degree of dispersion, the greater the risk.

This document is for informational purposes only and is not intended to be construed as an invitation or offer of securities or to conclude a contract or to buy and sell any security or related financial instrument. Such an offer will only be made by means of a confidential offering memorandum. Please read the offering material before making any final investment decision. This material is confidential and intended solely for the information of the person to whom it has been delivered and may not be distributed in any jurisdiction where such distribution would constitute a violation of applicable law or regulations or to certain categories of investors. Recipients may not reproduce or transmit it, in whole or in part, to third parties. Unless you are investing in a UCITS fund the program described herein is for sophisticated investors or professional clients as the program by its nature involves a substantial degree of risk. If this material concerns a UCITS fund, please see the UCITS information listed below. This document is not to be distributed to or relied upon by retail clients under any circumstances. The information in this document does not constitute advice and does not take into consideration your investment objectives, legal, financial or tax situation or particular needs in any other respect. Investors should seek professional advice as to the suitability of the program. Note while UBS does not provide tax advice, future performance is subject to taxation which depends on the personal situation of each investor, and which may change in the future, therefore investor should consult with their own tax advisor for further guidance. If conflicts exist between this document and the applicable offering memorandum, the offering memorandum takes precedence. Any returns presented may or may not be indicative of the returns of the share class, series, and/or fund offered to you. Commissions and costs have a negative impact on performance may rise or fall due to currency fluctuations. Your actual returns may b

Unless otherwise noted, the information used to create information presented was based solely on information collected and retained by the investment manager and is believed to be reliable, but its accuracy cannot be guaranteed. Information used herein may have been obtained from third party sources including affiliates and as such the investment manager makes no representations as to the accuracy of such source or information which is subject to change without notice to the recipient. Notwithstanding the foregoing, third party funds and managers have neither reviewed nor approved any of the charts, graphs or other materials prepared by UBS Hedge Fund Solutions LLC based on information contributed by such third party funds and managers. If contained in a presentation, the information herein is not intended to be read in isolation and may not provide a full explanation of all of the topics that were presented and discussed. All such information and opinions are subject to change without notice. Neither this document nor the securities nor any other financial instruments referred to herein have been registered or filed with or approved or disapproved by any regulatory authority of any country or jurisdiction, and no regulatory authority has passed upon or endorsed upon the merits of this product or the accuracy or adequacy of this document. UBS may have a position in and may make a purchase and/or sale of any of the securities or other financial instruments mentioned in this document. This document may contain statements that constitute "forward-looking statements", including, but not limited to, statements relating to our future business development. While these forward-looking statements represent our judgments and future expectations concerning the development of our business, a number of risks, uncertainties and other important factors division of UBS AG.

The securities offered hereby (if this presentation concerns a Fund) are not deposits or other obligations of UBS or any other Bank, are not insured by the Federal Deposit Insurance Corporation (FDIC) or any other Governmental Agency and involve investment risks, including loss of principal invested.

Any losses in the Fund presented herein will be borne solely by investors in the Fund and not by the Investment Manager and its affiliates; therefore, the Investment Manager and its affiliates in the Fund will be limited to losses attributable to the ownership interests in the covered fund held by the investment Manager and its affiliates in their capacity as investors in the Fund.

As an investor, you should read the Fund Documentation prior to investing in the Fund. An affiliate of the Investment Manager may serve as the Administrator of the Fund, and the Investment Manager may engage affiliates as Prime Brokers for the Fund. None of these entities will bear any losses for the fund.

Past performance (whether simulated or actual) is not indicative of future results. Potential for profit is accompanied by possibility of loss.

For Switzerland: For marketing and information purposes. This document has been issued by UBS Asset Management Switzerland AG, a company registered under the Laws of Switzerland, and its affiliates. The following paragraph refers only to fund(s) mentioned in this document, which are distributed in or from Switzerland, which are managed by UBS and/or any of its affiliates and having UBS Fund Management (Switzerland) AG as Representative in Switzerland. Any such fund(s) referenced herein are intended only for Swiss qualified investors pursuant to Art 10 of the Collective Investment Schemes Act (CISA) and are not allowed to be distributed to the retail public (i.e. non-qualified investors).

Information for Swiss qualified Investors: Representative in Switzerland is UBS Fund Management Switzerland) AG, Aeschenplatz 6, 4052 Basel. Paying Agent in Switzerland: UBS Switzerland AG, Bahnhofstrasse 45, 8001 Zürich.

The relevant Legal Fund Documents to this fund (s) are available free of charge from the Representative in Switzerland. Before any investment, please read the latest Legal Fund Documents. The information herein is not intended to be construed as a solicitation or an offer to invest in the fund(s). Past performance is not a reliable indicator of future results. The performance shown does not take account of any commissions and costs charged when subscribing and redeeming. If the currency of the fund(s) is different from your reference currency, the return can increase or decrease as a result of currency fluctuations. This information pays no regard to the specific or future investment objectives, financial or tax situation or particular needs of any specific recipient. The details and opinions contained in this document are provided by UBS Hedge Fund Solutions LLC without any guarantee or warranty and are for the recipient's personal use and information purposes only. This document and its contents have not been reviewed by any regulatory authority in Switzerland.

For USA: This document has been issued by UBS Hedge Fund Solutions LLC for distribution to professional clients or sophisticated investors only. Funds are offered through UBS Asset Management (US) Inc./UBS Financial Services Inc. (a member of FINRA and SIPC). UBS Hedge Fund Solutions LLC (an investment adviser registered with the US Securities and Exchange Commission) and UBS Financial Services Inc./UBS Asset Management (US) Inc. are indirect wholly-owned subsidiaries of UBS AG.

For UK/Jersey: UBS Asset Management (UK) Ltd is a subsidiary of UBS AG. Registered in England. UBS Asset Management Funds Ltd are authorised and regulated by the Financial Conduct Authority. UBS Asset Management Life Ltd is authorised by the Prudential Regulation Authority and regulated by the Financial Conduct Authority and regulated by the Financial Conduct Authority and the Prudential Regulation Authority. Telephone calls may be recorded. This document is for Professional Clients only. It is not to be distributed to or relied upon by Retail Clients under any circumstances. This material supports the presentation(s) given. It is not intended to be read in isolation and may not provide a full explanation of all the topics that were presented and discussed. Care has been taken to ensure the accuracy of the content, but no responsibility is accepted for any errors or omissions.



• For UK/Jersey (continued): This document is a marketing communication. Any market or investment views expressed are not intended to be investment research. The document has not been prepared in line with the FCA.) requirements designed to promote the independence of investment research and is not subject to any prohibition on dealing ahead of the dissemination of investment research. Source for all data and charts (unless otherwise stated): UBS Asset Management. This document does not create any legal or contractual obligation with UBS Asset Management. The recipient agrees that this information shall remain strictly confidential where it relates to the Investment Manager's business. The prior consent of UBS Asset Management (UK) Ltd should be obtained prior to the disclosure of commercially sensitive information to a third party (excluding the professional advisors of the recipient). Information reasonably deemed to be commercially sensitive and obtained from UBS Asset Management (UK) Ltd should not be disclosed. This information is supplied with a reasonable expectation that it will not be made public. If you receive a request under the Freedom of Information Act 2000 for information obtained from UBS Asset Management (UK) Ltd we ask that you consult with us. We also request that any information obtained from UBS Asset Management (UK) Ltd in your possession is destroyed as soon as it is no longer required.

For EMEA: This document has been issued by UBS AG, a company registered under the Laws of Switzerland, and its affiliates. In relation to each member state of the EEA which, at the date of this document, has implemented the Alternative Investment Fund Managers Directive (2011/61/EU), the "AIFMD"), this document may only be distributed, and Shares in the Fund may only be offered or placed, in a member state to the extent that: (i) the Fund is permitted to be marketed to professional investors in the relevant member state (as implemented in the local law/regulation of that member state); or (ii) this document may otherwise be lawfully distributed and/or the Shares in the Fund may otherwise be lawfully offered or placed in that member state (including at the initiative of the investor). In relation to each member state of the EEA which, at the date of this document, has not implemented the AIFMD, this document may only be distributed, and Share in the Fund may only be offered or placed, to the extent that this document may be otherwise lawfully distributed and the Shares in the Fund may be lawfully offered or placed in that member state (including at the initiative of the investor). Such an offer will only be made by means of a confidential offering memorandum. Please read the offering any final investment decision. Any decision to invest should be based on all the characteristics or objectives described in the prospectus or other legal documentation or information. If applicable the product(s) described herein align(s) to Article 6 of Regulation (EU) 2019/2088. Information on sustainability-related aspects pursuant to that regulation can be found on www.ubs.com/funds. UBS AG and its affiliates, including, but not limited to UBS Asset Management (UK) Ltd, and any products or services mentioned in this document: (i) have not been approved by or registered with; and (ii) do not fall under the supervision of, the Securities and Commodities Authority of the United Arab Emirates.

For UCITS, Irish ICAVs and funds domiciled in Luxembourg, please reference the below disclaimers:

Before investing in a product please read the latest prospectus and key investor information document carefully and thoroughly. The information and opinions contained in this document have been compiled or arrived at based upon information obtained from sources believed to be reliable and in good faith, but is not guaranteed as being accurate, nor is it a complete statement or summary of the securities or other financial instruments mentioned in this document. Units of UBS funds mentioned herein may not be eligible for sale in all jurisdictions or to certain categories of investors and may not be offered, sold or delivered in the United States. The information mentioned herein is not intended to be construed as a solicitation or an offer to buy or sell any securities or related financial instruments. Past performance is not a reliable indicator of future results. The performance shown does not take account of any commissions and costs charged when subscribing to and redeeming units. Commissions and costs have a negative impact on performance. If the currency of a financial product or financial service is different from your reference currency, the return can increase or decrease as a result of currency fluctuations. This information pays no regard to the specific or future investment objectives, financial or tax situation or particular needs of any specific recipient. The details and opinions contained in this document are provided by UBS without any guarantee or warranty and are for the recipient's personal use and information purposes only. This document may not be reproduced, redistributed or republished for any purpose without the written permission of UBS Asset Management. A summary of investor rights in English can be found online at www.ubs.com/funds. More explanations of financial terms can be found at ubs.com/am-glossary

For retail investors: Investors are acquiring units or shares in a fund, and not in a given underlying asset such as building or shares of a company.

For registered funds under Luxembourg, Swiss, German and Irish law: Arrangements for marketing fund units mentioned in this document may be terminated at the initiative of the management company of the fund(s).

- For Austria: Prospectuses, key investor information (KIID), the articles of association or the management regulations as well as annual and semi-annual reports of UBS funds are available in a language required by the local applicable law free of charge online at www.ubs.com/funds.
- For Belgium: Prospectuses, key information documents (KID), the articles of association or the management regulations as well as annual and semi-annual reports of UBS funds are available in a language required by the local applicable law free of charge from UBS 18th floor, Amstelplein 1, 1096 HA Amsterdam and online at www.ubs.com/funds.
- For Cyprus: Prospectuses, key investor information (KIID), the articles of association or the management regulations as well as annual and semi-annual reports of UBS funds are available in a language required by the local applicable law free of charge from UBS Asset Management Switzerland AG, c/o UBS AG, Bahnhofstrasse 45, 8001 Zürich or from Bank of Cyprus PLC and online at www.ubs.com/funds.
- For Denmark: Prospectuses, key investor information (KIID), the articles of association or the management regulations as well as annual and semi-annual reports of UBS funds are available in a language required by the local applicable law free of charge from UBS Asset Management, Regeringsgatan 38, 11153 Stockholm or from UBS Europe SE, Denmark Branch, filial af UBS Europe SE, Sankt Annae Plads 13, 1 TH, 1250 Copenhagen, Denmark and online at www.ubs.com/funds.
- For Finland/Iceland/Norway: Prospectuses, key investor information (KIID), the articles of association or the management regulations as well as annual and semi-annual reports of UBS funds are available in a language required by the local applicable law free of charge from UBS Asset Management, Regeringsgatan 38, S-11153 Stockholm and online at www.ubs.com/funds.
- **For France:** This fund has obtained authorization for marketing in France. Prospectuses, Key Investor Information (KIID), the articles of association or the investment regulations and the annual and semi-annual reports of the UBS Funds may be obtained free of charge from the management company of the Fund, the Autorité des Marchés Financiers or, as the case may be, UBS (France) SA, 69, boulevard Haussmann, 75008 Paris, and online at www.ubs.com/funds.



- For Greece: Prospectuses, key investor information (KIID), the articles of association or the management regulations as well as annual and semi-annual reports of UBS funds are available in a language required by the local applicable law free of charge from UBS Asset Management Switzerland AG, c/o UBS AG, Bahnhofstrasse 45, 8001 Zürich and online at www.ubs.com/funds.
- **For Hungary:** Prospectuses, key investor information (KIID), the articles of association or the management regulations as well as annual and semi-annual reports of UBS funds are available in a language required by the local applicable law free of charge from UBS Asset Management Switzerland AG. c/o UBS AG. Bahnhofstrasse 45, 8001 7 Urich. Switzerland and online at www.ubs.com/funds.
- For Italy: Prospectuses, key investor information (KIID), the articles of association or the management regulations as well as annual and semi-annual reports may be obtained in a language required by the local applicable law free of charge from UBS Asset Management (Italia) SGR S.p.A., Via del Vecchio Politecnico, n. 3, 20121 Milano (MI), Italy and online at www.ubs.com/funds.
- For Ireland: Prospectuses, supplements, key investor information documents (KIID), the memorandum and articles of association as well as annual and semi-annual reports of UBS funds are available in a language required by the local applicable law free of charge from MUFG Alternative Fund Services (Ireland) Limited, 12-13 Leeson Street Lower, Saint Kevin's, Dublin, Ireland and online at www.ubs.com/funds.
- For Liechtenstein: Prospectuses, key investor information (KIID), the articles of association or the management regulations as well as annual and semi-annual reports of UBS funds in German are available in a language required by the local applicable law free of charge from Liechtensteinische Landesbank Aktiengesellschaft and online at www.ubs.com/funds.
- For Luxembourg: Prospectuses, key investor information (KIID), the articles of association or the management regulations as well as annual and semi-annual reports of UBS funds are available in a language required by the local applicable law free of charge from UBS Europe SE, Luxembourg Branch, P.O. Box 2, L-2010 Luxembourg and online at www.ubs.com/funds.
- For Malta: UBS funds Select Alternative Strategies ICAV and all cells underneath the umbrella managed by UBS Hedge Fund Solutions, UBS (Lux) Key Selection SICAV Multi Strategy Alternatives, A&Q (Lux) Select FCP RAIF A&Q (Lux) Select Trading, Dasym II SICAV RAIF are regulated by the Commission de Surveillance du Secteur Financier (CSSF) in Luxembourg. The funds are marketed in Malta under the terms of the EU UCITS directives. Calamatta Cuschieri Investment Services Ltd is licensed to conduct Investment Services business by the Malta Financial Services Authority. Investments by Maltese residents in funds denominated in foreign currency are subject to the External Transactions Act (Cap 233). Prospectuses, key investor information (KIID), the articles of association and the management regulations as well as annual and semi-annual reports of UBS funds are available in a language required by the local applicable law free of charge from CRYSTAL Finance Investments Ltd and other authorised intermediaries and online at www.ubs.com/funds.
- For Netherlands: Prospectuses, key investor information (KIID), the articles of association or the management regulations as well as annual and semi-annual reports of UBS funds are available in a language required by the local applicable law free of charge from UBS Europe SE Nederlandse Vestiging or on the internet at www.ubs.com/funds.
- For Portugal: Prospectuses, key investor information (KIID), the articles of association or the management regulations as well as annual and semi-annual reports of UBS funds are available in a language required by the local applicable law free of charge from UBS Europe SE, Luxembourg Branch, P.O. Box 2, L-2010 Luxembourg and online at www.ubs.com/funds. For more information on the distribution of UBS funds, in particular the applicable tax regime, please consult the Supplementary Information Memorandum for Portugal, available free of charge from the placing agent.
- For Spain: Prospectuses, key investor information (KIID), the articles of association or the management regulations as well as annual and semi-annual reports of UBS funds are available in a language required by the local applicable law free of charge from UBS Europe SE, sucursal en España, MARÍA DE MOLINA Nº 4, E-28006 MADRID / AVENIDA DIAGONAL Nº 640, 2° A, E-08017 BARCELONA / FERNÁNDEZ Y GONZÁLEZ Nº 2, PLANTA PRINCIPAL, E-41001 SEVILLA / C/ROGER DE LAURIA Nº 7, 1° PLANTA, E-46002 VALENCIA / COSO Nº 33, 5° A, E-50003 ZARAGOZA, CANTÓN PEOUEÑO 15, 4°. E-15003 A CORUÑA and online at www.ubs.com/funds.
- For Sweden: Prospectuses, key investor information (KIID), the articles of association or the management regulations as well as annual and semi-annual reports of UBS funds are available in a language required by the local applicable law free of charge online at www.ubs.com/funds.
- **For United Kingdom:** UBS Asset Management (UK) Ltd is authorized & regulated by the Financial Conduct Authority. Prospectuses, Key investor information (KIID), the articles of association or the management regulations as well as annual and semi-annual reports of UBS funds are available free of charge from UBS Asset Management (UK) Ltd, 5 Broadgate, London, EC2M 2QS. The fund documentation is available free of charge in English and, where relevant, in one of the local language(s) where the fund is registered and online at www.ubs.com/funds. **For Japan:** This document is sent to you, at your reguest, merely for information purposes only. No invitation or offer to subscribe or purchase securities is made except pursuant to the applicable laws and regulations of Japan, including but not limited to the Financial Instruments and

For Hong Kong: This document and its contents have not been reviewed by any regulatory authority in Hong Kong. No person may issue any invitation, advertisement or other document relating to the Interests whether in Hong Kong or elsewhere, which is directed at, or the contents of which are likely to be accessed or read by, the public in Hong Kong (except if permitted to do so under the securities laws of Hong Kong) other than with respect to the Interests which are or are intended to be disposed of only to persons outside Hong Kong or only to "professional investors" within the meaning of the Securities and Futures Ordinance (Cap. 571) and the Securities (Cap. 571) and the Securiti



Exchange Act and any other applicable laws, regulations or rules of Japan.

For Singapore: For professional/institutional investors only. This document and its contents have not been reviewed by, delivered to or registered with any regulatory or other relevant authority in any jurisdiction. This document is for informational purposes and should not be construed as an offer or invitation to the public, direct or indirect, to buy or sell securities. This document is intended for limited distribution and only to the extent permitted under applicable laws in any jurisdiction. No representations are made with respect to the eligibility of any recipients of this document to acquire interests in securities under the laws of any jurisdiction. Using, copying, redistributing or republishing any part of this document without prior written permitsed under applicable laws in any jurisdiction. No representations are made with respect to the eligibility of any recipients of this document to acquire interests in securities under the laws of any jurisdiction. Using, copying, redistributing or republishing any part of this document without prior written permitted under applicable laws in any jurisdiction. No representations are made with respect to the eligibility of any recipients of this document to acquire interests in securities under the laws of any jurisdiction. Using, copying, redistribution and only interests in securities under the laws of any jurisdiction. Using, copying, redistribution and only interests in securities under the laws of any jurisdiction. Using statement is accompanied by passed under the laws of any jurisdiction. Using statement is accompanied by passibility of save reparation or expectations and any unforestent of this document. The information in this document are based on current expectations and are considered "forward-looking statements". Actual future results may prove to be different from expectations and any unforeseen risk or event may arise in the future. The opinions expressed are a reflection of UBS Asset Management (Singapore) Ltd's judgment at the time this docum

any person in Singapore other than (i) to an institutional investor pursuant to Section 304 of the SFA, and where applicable, the conditions specified in Regulation 3 of the Securities and Futures (Classes of Investors) Regulations 2018 or (iii) otherwise pursuant to, and in accordance with the conditions of, any other applicable, the conditions of, any other applicable person (as defined in Regulation 3 of the Securities and Futures (Classes of Investors) Regulations 2018 or (iii) otherwise pursuant to, and in accordance with the conditions of, any other applicable provision of the SFA.

For Vietnam: This document does not contemplate an offer to sell the securities in Vietnam and has not been approved by the State Securities Commission of Vietnam which takes no responsibility for its contents.

document is intended to be read by the addressees only. Investors should themselves carefully balance the risks before they make any decision to invest in the securities. Investors are responsible for obtaining all approvals required by the laws of Vietnam.

For Korea: The securities may not be offered, sold and delivered directly or indirectly, or offered or sold to any person for re-offering or resale, directly or indirectly, in Korea or to any resident of Korea except pursuant to the applicable laws and regulations of Korea, including the Capital Market and Financial Investment Business Act and the Foreign Exchange Transaction Law of Korea, the presidential decrees and regulations thereunder and any other applicable laws, regulations or rules of Korea. The securities have not been registered with the Financial Services Commission of Korea (FSC) for a public offering in Korea nor has it been registered with the FSC for distribution to non-qualified investors in Korea.

For People's Republic of China: For eligible investors under the relevant laws and regulations of the People's Republic of China ("PRC") only. This document and its contents have not been reviewed by, delivered to or registered with any regulatory or other relevant authority in the PRC. This document is for informational purposes and should not be construed as an offer or invitation to the public, direct or indirect, to buy or sell securities. This document is intended for limited distribution and only to the extent permitted under applicable laws in the PRC. No representations are made with respect to the eligibility of any recipients of this document to acquire interests in securities under the laws of the PRC. The securities or products mentioned herein may only be permitted to be offered to approved PRC investors and/or eligible investors under the relevant PRC laws and regulations. The relevant PRC investors shall obtain applicable approvals/licenses/registrations from the relevant authorities (if applicable) and comply with the relevant laws and regulations.

For Taiwan: This document and its contents have not been reviewed by, delivered to or registered with any regulatory or other relevant authority in the Republic of China (R.O.C.). This document is for informational purposes and should not be construed as an offer or invitation to the public, direct or indirect, to buy or sell securities. This document is intended for limited distribution and only to the extent permitted under applicable laws in the Republic of China (R.O.C.). No representations are made with respect to the eligibility of any recipients of this document to acquire interests in securities under the laws of the Republic of China (R.O.C.).

For Australia: This document has been prepared and issued by UBS Hedge Fund Solutions LLC. UBS Hedge Fund Solutions LLC is an investment adviser registered with the US Securities and Exchange Commission and such is regulated under a regulatory regime that differs from the Australian regulatory regime. UBS Hedge Fund Solutions LLC does not hold an Australian Financial Services Licence and is not authorised and regulated by the Australian Securities and Investments Commission ("ASIC"). UBS Hedge Fund Solutions LLC is permitted to provide financial services to wholesale clients in Australia in reliance on Class Order CO 03/1100 issued by ASIC. This document is intended for limited distribution to professional investors only. It is not to be distributed to or relied upon by retail clients. This document is general information only and does not take into account your objectives, financial situation or needs. Before investing you should seek professional advice. Any investment involves risk UBS Hedge Fund Solutions LLC does not guarantee the performance of any investment.

For Brunei: This document has not been delivered to, licensed or permitted by the Authority as designated under the Brunei Darussalam Mutual Funds Order 2001. Nor has it been registered with the Registrar of Companies. This document is for informational purposes only and does not constitute an invitation or offer to the public. As such it must not be distributed or redistributed to and may not be relied upon or used by any person in Brunei other than the person to whom it is directly communicated, (i) in accordance with the conditions of section 21(3) of the International Business Companies Order 2000, or (ii) whose business or part of whose business is in the buying and selling of shares within the meaning of section 308(4) of the Companies Act Cap. 39.

For Malaysia: This document is sent to you, at your request, merely for information purposes only. No invitation or offer to subscribe or purchase securities is made by UBS Asset Management as the prior approval of the Securities Commission of Malaysia have not been obtained. No prospectus has or will be filed or registered with the Securities Commission of Malaysia.

For Thailand: NOTICE TO RESIDENTS OF THAILAND – the securities will not be offered or sold, directly or indirectly, in Thailand. UBS Asset Management is not licensed to publicly offer securities in Thailand. Thai investors must be authorized to engage in the purchase of Securities of the type being offered or sold. Thai investors are responsible for obtaining all relevant government regulatory approvals/licences, consents, verification and/or registrations from relevant Thai governmental and regulatory authorities required to invest in the securities and required for the purposes of remitting any amounts in foreign currencies for the investment.

For Brazil: UBS Hedge Fund Solutions LLC is not accredited with the Brazilian Securities Commission ("CVM") to perform Asset Management Services may not be publicly offered or sold to the public in Brazil. Documents relating to the Asset Management Services as well as the information contained therein may not be supplied to the public in Brazil.

For Canada: Services to Canadian persons for any strategy herein are provided by UBS Asset Management (Canada) Inc., a Nova Scotia corporation and a member of the UBS Asset Management business division of UBS AG, a publicly traded Swiss bank (NYSE: UBS). UBS Asset Management (Canada) Inc., is an indirect wholly-owned subsidiary of UBS AG and is registered as a portfolio manager and exempt market dealer (in all provinces of Canada), commodity futures (Manitoba) and investment fund manager (Ontario, Quebec and Newfoundland), all pursuant to Canadian securities law. This document can be distributed in Canada to Accredited Investors who qualify as Permitted Clients only. UBS O'Connor LLC may be considered a connected or related issuer of UBS Asset Management (Canada) Inc. in connection with a distribution of the strategy herein to investors in Canada.

© Copyright UBS 2024. The key symbol and UBS are among the registered and unregistered trademarks of UBS. All rights reserved.



The Risks associated with investing in a Hedge Fund generally:

Limited Regulatory Oversight: Since Hedge Funds are typically private investments, they do not face the same oversight and scrutiny from financial regulatory entities such as the Securities and Exchange Commission ("SEC") and are not subject to the same regulatory requirements as regulated investment companies, (i.e. open-end or closed-end mutual funds) including requirements for such entities to provide certain periodic pricing and valuation information to investors. Hedge fund offering documents are not reviewed or approved by the SEC or any US state securities administrator or any other regulatory body. Also, managers may not be required by law or regulation to supply investors with their portfolio holdings, pricing or valuation information.

Portfolio Concentration; Volatility: Many Hedge Funds may have a more concentrated or less diversified portfolio than an average mutual fund. While a more concentrated portfolio can have good results when a manager is correct, it can also cause a portfolio to have higher volatility.

Strategy Risk: Many Hedge Funds employ a single investment strategy. Thus, a Hedge Fund or even a fund of Hedge Funds may be subject to strategy risk, associated with the failure or deterioration of an entire strategy. Strategy-specific losses can result from excessive concentration by multiple Hedge Fund managers in the same investment or broad events that adversely affect particular strategies.

Use of Leverage and Other Speculative Investment Practices: Since many Hedge Fund managers use leverage and speculative investment strategies such as options and short sales, investors should be aware of the potential risks. When used prudently and for the purpose of risk reduction, these instruments can add value to a portfolio. However, when leverage is used excessively and the market goes down, a portfolio can suffer tremendously. Also, managers can face additional risk when selling short. In theory, the loss associated with shorted stocks is infinite because stocks can go up indefinitely. So, while selling short can add return and risk reduction to a portfolio, managers need to pay special attention to their short positions. In the same way, when options are used to hedge a portfolio (i.e. short calls and buy puts), the portfolio's volatility can be reduced. However, when options are used to speculate (i.e. buy calls, short puts), a portfolio can increase.

Valuations: Further, there have been a number of high profile instances where Hedge Fund managers have mispriced portfolios, either as an act of fraud or negligence.

Past Performance: Past performance is not necessarily indicative and is not a guarantee of a Hedge Fund's future results or performance. Some Hedge Funds may have little or no operating history or performance and may use hypothetical or pro forma performance that may not reflect actual trading done by the manager or advisor and should be reviewed carefully. Investors should not place undue reliance on hypothetical or pro forma performance.

Limited Liquidity: Investors in Hedge Funds often have limited rights to redeem or transfer their investments. In addition, since Hedge Funds are not listed on any exchange, it is not expected that there will be a secondary market for them. Repurchases may be available, but only on a limited basis. A Hedge Fund's manager may deny a request to transfer if it determines that the transfer may result in adverse legal or tax consequences for the Hedge Fund.

Tax Risks: Investors in certain jurisdictions and in Hedge Funds generally may be subject to pass-through tax treatment on their investor incurring tax liabilities during a year in which the investor does not receive a distribution of any cash from the Fund. In addition, an investor may not receive any or only limited tax information from Hedge Funds and funds of Hedge Funds and funds of Hedge Funds and may not receive tax information from underlying managers in a sufficiently timely manner to enable an investor to file its return without requesting an extension of time to file. In certain jurisdictions, a lack of tax information may result in an Investor being taxed on a deemed basis at an adverse rate of tax.

Fees and Expenses: Most Hedge Funds charge both an asset-based management fee and a performance-based incentive fee or allocation. In addition, many Hedge Funds are more actively traded than a long-only mutual fund and thus have greater commission expenses for securities trading. As a result, the fees and expenses associated with Hedge Fund investing may exceed those of a long-only mutual fund.

Reliance on Fund Manager; Lack of Transparency: A Hedge Fund's manager or adviser has total trading authority over the Hedge Fund. There is often a lack of transparency as to a Hedge Fund's underlying investments. Because of this lack of transparency, an investor may be unable to monitor the specific investments made by the Hedge Fund or to know whether the investments are consistent with the Hedge Fund's historic investment philosophy or risk levels. Due to the risks mentioned above, it is important to perform proper due diligence in evaluating and choosing Hedge Fund managers to place your money with. There have been occasions when Hedge Fund managers took on too much risk in their portfolio and lost a substantial amount of their investors' money.

