

Top three myths in EM corporate bonds debunked

UBS Asset Management | Fixed Income views

March 2021

The emerging market (EM) corporate bond story is akin to the younger brother who quietly grew taller, stronger and more resilient but always had to live in the shadow of his more well-known brother. While EM sovereign bonds have a history that goes all the way back to the 1980s starting with Brady bonds that were issued primarily by Latin American countries as a way to restructure their debt, EM corporate bonds are a more recent phenomenon. Indeed, JP Morgan indexes that are the industry standard for tracking EM corporates only came into existence in the past two decades.

In this paper, we aim to tackle some of the widely held misconceptions about the EM corporate bond asset class and conclude by making a case that the asset class deserves in-depth consideration in a diversified asset allocation portfolio.

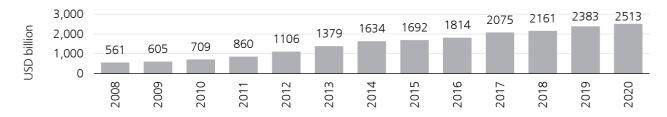
Characteristics	EM corporate bonds (USD)	EM sovereign bonds (USD)
Yield to Maturity	4.1%	4.7%
Average duration	5.1 years	8.3 years
Yield / duration	0.82	0.56
Average credit rating	BBB-	BB+
Number of issuers	485	166
Number of countries	42	74

Source: EM corporates proxied by JPM CEMBI Diversified Index. EM Sovereigns proxied by JPM EMBI Global Diversified Index, as of 31 January 2021

Myth 1: EM corporate bonds are a "niche" asset class

While this may have been true 10 years ago, the current reality is far from it. In the period between 2009 and 2019, the amount of outstanding EM corporate bonds grew by an astounding 294%¹, surpassed only by the growth in locally denominated EM corporates. Today, USD-denominated EM corporate bonds are a USD 2.5 trillion asset class²; twice the size of the US high yield (HY) market and also twice the size of the EM USD sovereign bond market.

Growth in EM external corporate debt stock (2008-2020, USD billion)



Source: JP Morgan. Data as of December 2020. 1 Source: JP Morgan, SIFMA. Data as of June 2020 2 Source: JP Morgan. Data as of June 2020

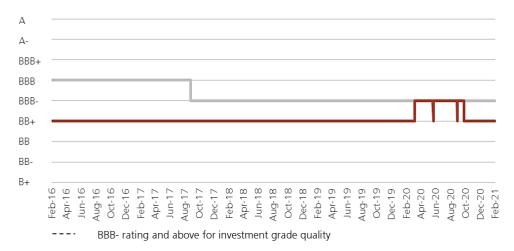
Indeed the asset class has grown to be the same size as the European investment grade (IG) market. The sheer size of the EM corporate bond market can hardly be characterized as "niche". Additionally, the asset class has amongst its ranks some of the largest and most recognized companies in the world issuing bonds. These include Industrial and Commercial Bank of China (ICBC), the largest bank in the world by assets with an asset base of USD 4.3 trillion³, almost twice that of JP Morgan Chase, and Saudi ARAMCO, the largest oil producer in the world. Indeed, Baidu, Alibaba and Tencent, the internet behemoths, as well as Teva Pharmaceuticals, the largest manufacturer of generic drugs in the world all issue bonds in this market.

Myth 2: EM corporates are riskier than EM sovereigns

Empirical data suggests the opposite is in fact the case. Investors in USD-denominated EM bonds are subject to two main sources of risk: credit (spread risk) and duration (interest rate risk). In terms of interest rate risk, EM sovereigns tend to have more developed curves and tend to issue longer-dated bonds compared to their corporate counterparts. The JPM EMBI Global Diversified Index, a proxy for USD-denominated EM sovereigns has duration of 8.3 years⁴, over three years longer than its corporate equivalent, the JPM CEMBI Diversified Index with duration of of 5.1 years⁴. Simply put, all other things being equal, an investment of 1000 US dollars in EM sovereigns could lose 83 US dollars of its value if interest rates rise by 1%, compared to just 51 US dollars for an investor in EM corporates.

From a credit risk perspective, EM corporates have consistently been an IG-rated asset class on average while EM sovereigns have toggled between IG and HY ratings.

Average credit quality of EM corporate bonds versus EM sovereign bonds



Source: JPMorgan and Fitch Ratings, as of 31 December 2020.

Further, over the past decade EM corporates have demonstrated remarkable resilience in times of crises. As the performance graph below shows, during the onset of the COVID-19 global pandemic when credit spreads widened at a pace faster than even the Global Financial Crisis (GFC), EM corporates outperformed virtually all comparable asset classes with the exception of US IG which had the benefit of direct fiscal support from the Fed. Additionally, EM corporates have had historically lower defaults than sovereigns as the below table shows:

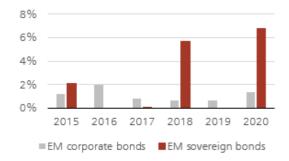
3 Source: S&P, as of 31 January 2020 4 Source: Bloomberg, as of 31 January 2021

Performance during COVID-19-induced market stress1

US IG corporates -12.0% EM ext. corporates -14.6% EM local debt -18.8% EM sovereigns -20.4% Euro HY -20.9% US HY -21.4% World equities -33.6% -40% -30% -20% -10% 0%

¹COVID-19 defined as period from Feb 14, 2020 - March 23, 2020 when EM sovereign spreads went from trough to peak. Data Source: Bloomberg, Morningstar Direct. YTD as of 31 December 2020.

Comparison between EM corporate and EM sovereign credit default rates



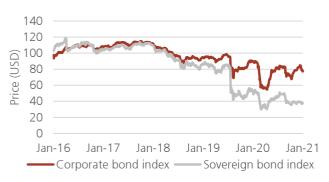
Source: JP Morgan CEMBI Diversified Index (ex-100% guasis) and JP Morgan EMBI Global Diversified Index. Data as of 31 December 2020.

Further, EM corporates have experienced higher recovery rates in instances of default compared to EM sovereigns. The much higher incidents of default in EM sovereigns can be partially explained by the generally higher levels of leverage relative to corporates.

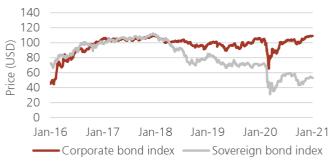
Myth 3: An EM corporate issuer is only as good as the country it is domiciled in

This is only partly true. Several factors go into determining how much a corporate issuer can deviate from its underlying sovereign. For instance, according to Fitch Ratings, factors such as how much of company's external EBITDA comes from foreign versus local sources, how strategically important the company is to the country and how it is legally set up all play a role in determining whether it is subject to a "country constraint". For instance, FEMSA – a beverage and retail company, and America Movil – a telecommunications operator are both domiciled in Mexico. Due to the highly diversified nature of their businesses and global footprint, the respective long-term credit ratings of these issuers is "A" and "A-"⁵ respectively, compared to Mexico's sovereign rating of "BBB-"⁵. Said differently, these issuers have been deemed to be of significantly higher creditworthiness than the countries they are domiciled in. Further evidence of corporate resilience in the face of sovereign strife can be seen in two countries. Of the four notable EM sovereign defaults in 2020, two also had corporate bonds that were part of global bond indices, Argentina and Zambia. As the below charts show, while the corporate bonds sold off in line with the respective sovereign initially, they recovered meaningfully in each case to trade at or close to par while the sovereigns defaulted on their issues.

Argentina sovereign versus corporate bond prices



Zambia sovereign versus corporate bond prices



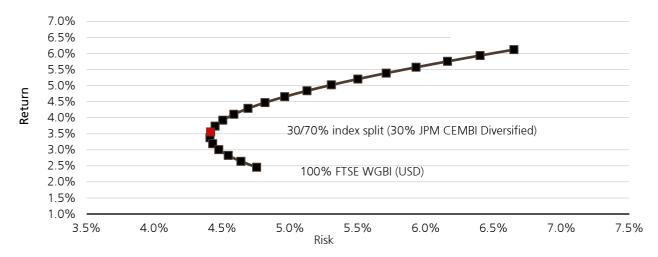
Source: JP Morgan CEMBI Diversified Index and JP Morgan EMBI Global Diversified (Argentina and Zambia sub indexes), as of 21 January 2021.

EM corporates have undoubtedly matured to be an asset class in their own right. As the search for yield continues globally, in our opinion, this asset class remains a superior alternative to EM sovereign bonds or developed market corporate bonds due to the desirable trifecta of high average quality, moderate interest rate risk and typically above-market yields.

5 Source: Fitch Ratings, 31 January 2021

Additionally as the below chart shows, adding an EM corporates allocation into a global FI portfolio historically improved upside potential and diversification, contributing to a more efficient portfolio.

Efficient frontier: World Government Bond Index and JP Morgan CEMBI Index



Source: JP Morgan Index Monitor as of December 2020 for a historical 10 year horizon. These correlations and calculations are based on historical data and there is no assurance they will be stable at these levels.

Read more on our emerging markets insights here.

Past performance is not a guide to future results For further information please contact your client advisor. Investors should not base their investment decisions on this marketing material alone.

For marketing and information purposes by UBS. For professional clients / qualified / institutional investors only.

This document does not replace portfolio and fund-specific materials. Commentary is at a macro or strategy level and is not with reference to any registered or other mutual fund.

Americas

The views expressed are a general guide to the views of UBS Asset Management as of February 2021. The information contained herein should not be considered a recommendation to purchase or sell securities or any particular strategy or fund. Commentary is at a macro level and is not with reference to any investment strategy, product or fund offered by UBS Asset Management. The information contained herein does not constitute investment research, has not been prepared in line with the requirements of any jurisdiction designed to promote the independence of investment research and is not subject to any prohibition on dealing ahead of the dissemination of investment research. The information and opinions contained in this document have been compiled or arrived at based upon information obtained from sources believed to be reliable and in good faith. All such information and opinions are subject to change without notice. Care has been taken to ensure its accuracy but no responsibility is accepted for any errors or omissions herein. A number of the comments in this document are based on current expectations and are considered "forward-looking statements." Actual future results, however, may prove to be different from expectations. The opinions expressed are a reflection of UBS Asset Management's best judgment at the time this document was compiled, and any obligation to update or alter forward-looking statements as a result of new information, future events or otherwise is disclaimed. Furthermore, these views are not intended to predict or guarantee the future performance of any individual security, asset class or market generally, nor are they intended to predict the future performance of any UBS Asset Management account, portfolio or fund.

EMEA

The information and opinions contained in this document have been compiled or arrived at based upon information obtained from sources believed to be reliable and in good faith, but is not guaranteed as being accurate, nor is it a complete statement or summary of the securities, markets or developments referred to in the document. UBS AG and / or other members of the UBS Group may have a position in and may make a purchase and / or sale of any of the securities or other financial instruments mentioned in this document. Before investing in a product please read the latest prospectus carefully and thoroughly. Units of UBS funds mentioned herein may not be eligible for sale in all jurisdictions or to certain categories of investors and may not be offered, sold or delivered in the United States. The information mentioned herein is not intended to be construed as a solicitation or an offer to buy or sell any securities or related financial instruments. Past performance is not a reliable indicator of future results. The performance shown does not take account of any commissions and costs charged when subscribing to and redeeming units. Commissions and costs have a negative impact on performance. If the currency of a financial product or financial service is different from your reference currency, the return can increase or decrease as a result of currency fluctuations. This information pays no regard to the specific or future investment objectives, financial or tax situation or particular needs of any specific recipient. The details and opinions contained in this document are provided by UBS without any guarantee or warranty and are for the recipient's personal use and information purposes only. This document may not be reproduced, redistributed or republished for any purpose without the written permission of UBS AG. This document contains statements that constitute "forward-looking statements", including, but not limited to, statements relating to our future business development. While these forward-looking statements represent our judgments and future expectations concerning the development of our business, a number of risks, uncertainties and other important factors could cause actual developments and results to differ materially from our expectations.

UK

Issued in the UK by UBS Asset Management (UK) Ltd. Authorised and regulated by the Financial Conduct Authority.

APAG

This document and its contents have not been reviewed by, delivered to or registered with any regulatory or other relevant authority in APAC. This document is for informational purposes and should not be construed as an offer or invitation to the public, direct or indirect, to buy or sell securities. This document is intended for limited distribution and only to the extent permitted under applicable laws in your jurisdiction. No representations are made with respect to the eligibility of any recipients of this document to acquire interests in securities under the laws of your jurisdiction. Using, copying, redistributing or republishing any part of this document without prior written permission from UBS Asset Management is prohibited. Any statements made regarding investment performance objectives, risk and/or return targets shall not constitute a representation or warranty that such objectives or expectations will be achieved or risks are fully disclosed. The information and opinions contained in this document is based upon information obtained from sources believed to be reliable and in good faith but no responsibility is accepted for any misrepresentation, errors or omissions. All such information and opinions are subject to change without notice. A number of comments in this document are based on current expectations and are considered "forward-looking statements". Actual future results may prove to be different from expectations and any unforeseen risk or event may arise in the future. The opinions expressed are a reflection of UBS Asset Management's judgment at the time this document is compiled and any obligation to update or alter forward-looking statements as a result of new information, future events, or otherwise is disclaimed. You are advised to exercise caution in relation to this document. The information in this document does not constitute advice and does not take into consideration your investment objectives, legal, financial or tax situation or particular needs in any other respect. Investors should be aware that past performance of investment is not necessarily indicative of future performance. Potential for profit is accompanied by possibility of loss. If you are in any doubt about any of the contents of this document, you should obtain independent professional advice.

Australia

This document is provided by UBS Asset Management (Australia) Ltd, ABN 31 003 146 290 and AFS License No. 222605.

China

The securities may not be offered or sold directly or indirectly in the People's Republic of China (the "PRC"). Neither this document or information contained or incorporated by reference herein relating to the securities, which have not been and will not be submitted to or approved/ verified by or registered with the China Securities Regulatory Commission ("CSRC") or other relevant governmental authorities in the PRC pursuant to relevant laws and regulations, may be supplied to the public in the PRC or used in connection with any offer for the subscription or sale of the Securities in the PRC. The securities may only be offered or sold to the PRC investors that are authorized to engage in the purchase of Securities of the type being offered or sold. PRC investors are responsible for obtaining all relevant government regulatory approvals/licenses, verification and/or registrations themselves, including, but not limited to, any which may be required from the CSRC, the State Administration of Foreign Exchange and/or the China Banking Regulatory Commission, and complying with all relevant PRC regulations, including, but not limited to, all relevant foreign exchange regulations and/or foreign investment regulations.

Hong Kong

This document and its contents have not been reviewed by any regulatory authority in Hong Kong. No person may issue any invitation, advertisenment or other document relating to the Interests whether in Hong Kong or elsewhere, which is directed at, or the contents of which are likely to be accessed or read by, the public in Hong Kong (except if permitted to do so under the securities laws of Hong Kong) other than with respect to the Interests which are or are intended to be disposed of only to persons outside Hong Kong or only to "professional investors" within the meaning of the Securities and Futures Ordinance (Cap. 571) and the Securities and Futures (Professional Investor) Rules made thereunder.

Japan

This document is for informational purposes only and is not intended as an offer or a solicitation to buy or sell any specific financial products, or to provide any investment advisory/management services.

Korea

The securities may not be offered, sold and delivered directly or indirectly, or offered or sold to any person for re-offering or resale, directly or indirectly, in Korea or to any resident of Korea except pursuant to the applicable laws and regulations of Korea, including the Capital Market and Financial Investment Business Act and the Foreign Exchange Transaction Law of Korea, the presidential decrees and regulations thereunder and any other applicable laws, regulations or rules of Korea. UBS Asset Management has not been registered with the Financial Services Commission of Korea for a public offering in Korea nor has it been registered with the Financial Services Commission for distribution to non-qualified investors in Korea.

Taiwan

This document and its contents have not been reviewed by, delivered to or registered with any regulatory or other relevant authority in the Republic of China (R.O.C.). This document is for informational purposes and should not be construed as an offer or invitation to the public, direct or indirect, to buy or sell securities. This document is intended for limited distribution and only to the extent permitted under applicable laws in the Republic of China (R.O.C.). No representations are made with respect to the eligibility of any recipients of this document to acquire interests in securities under the laws of the Republic of China (R.O.C.).

Source for all data and charts (if not indicated otherwise): UBS Asset Management. The key symbol and UBS are among the registered and and unregistered trademarks of UBS.

© UBS 2021. All rights reserved. AMMA-3633 02/20 www.ubs.com/am

For professional / qualified / institutional clients and investors only.

