

Wealth Management Americas

Brian Hull

Vice Chairman Wealth Management Americas



Cautionary statement regarding forward-looking statements

This presentation contains statements that constitute "forward-looking statements," including but not limited to management's outlook for UBS's financial performance and statements relating to the anticipated effect of transactions and strategic initiatives on UBS's business and future development. While these forward-looking statements represent UBS's judgments and expectations concerning the matters described, a number of risks, uncertainties and other important factors could cause actual developments and results to differ materially from UBS's expectations. Additional information about those factors is set forth in documents furnished or filed by UBS with the US Securities and Exchange Commission, including UBS's Annual Report on Form 20-F for the year ended 31 December 2011. UBS is not under any obligation to (and expressly disclaims any obligation to) update or alter its forward-looking statements, whether as a result of new information, future events or otherwise.


Disclaimer

This presentation and the information contained herein are provided solely for information purposes, and are not to be construed as a solicitation of an offer to buy or sell any securities or other financial instruments in Switzerland, the United States or any other jurisdiction. No investment decision relating to securities of or relating to UBS AG or its affiliates should be made on the basis of this document. No representation or warranty is made or implied concerning, and UBS assumes no responsibility for, the accuracy, completeness, reliability or comparability of the information contained herein relating to third parties, which is based solely on publicly available information. UBS undertakes no obligation to update the information contained herein.

© UBS 2012. The key symbol and UBS are among the registered and unregistered trademarks of UBS. All rights reserved.



Our wealth management businesses are unrivaled





We are building on the strengths of all of our businesses

Wealth Management

Wealth Management Americas

- World's leading HNW and UHNW wealth manager: CHF 1.5 trillion of invested assets
- Unrivaled in scope, reach and client mix
- Strong footprint in all major financial centers
- WM: #1 Europe, APAC, EM, CH, UNHW by invested assets⁷
- WM: Industry-leading C/I ratio, 5bps increase in RoA since 2009
- WMA: #1 revenue per FA, #1 invested assets per FA, #1 NNM per FA

Retail & Corporate

- Leading retail and corporate bank in Switzerland
- Driver of growth in Wealth Management, Global Asset Management and the Investment Bank
- Continued to attract deposit inflows
- Inherently stable business with strong cash flow generation
- FY11 pre-tax profit CHF 1.9 billion

Global Asset Management

- Invested assets: CHF 574 billion, of which 66% from third-party channels
- FY11 third-party net new money inflows of over CHF 12 billion
- Well-diversified across investment capabilities, regions and distribution channels
- Successful alternatives platform, including our real estate and fund of hedge funds businesses both ranked #2 globally



house1

Asia⁵

House 2011⁴

Investment Bank

Consistently top-ranked research

Top 3 Global Equities House²

Top 3 overall FX market share³

consistently since 2005, #1 FX

Best Equity Derivatives House –

Strong global footprint:

Top 3 in Structured Credit in 1H11⁶

consistently top 3 in APAC IBD, #1

Pan-European brokerage firm and

leading Australian franchise

Key messages

We are reconfirming our client-focused and advisor-centric strategy

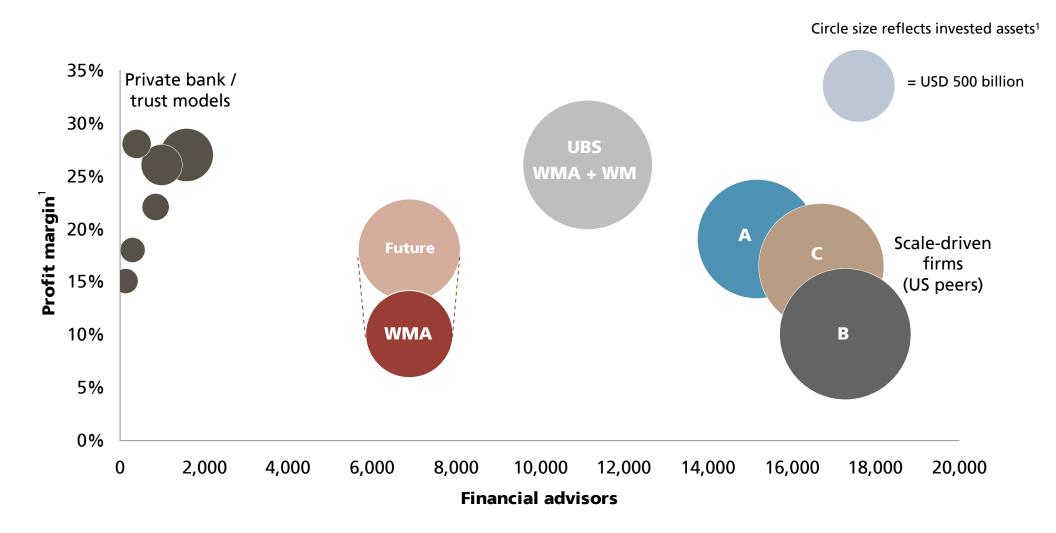
Growth in WMA will be driven by three key areas — advice-based solutions, banking and lending and delivering the firm

We are confident that we will achieve our targets



Reconfirming our strategy

Unique positioning and global reach provide optimal size and agility



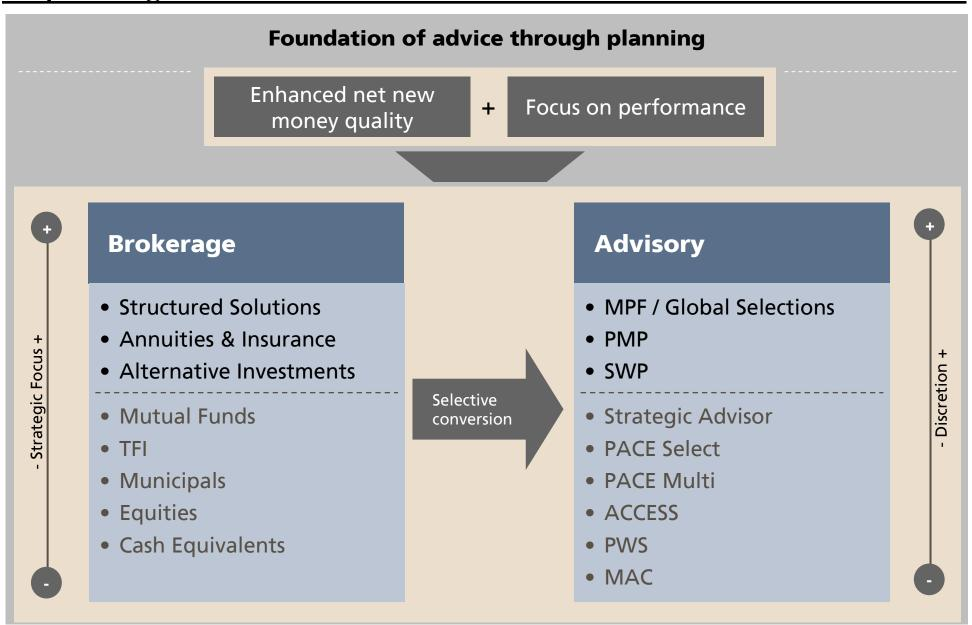


Executing our strategy

In USD	FY09	FY11	FY11 vs FY09
Advisor retention			
Financial advisors	7,084	6,967	(2%)
% FA attrition rate >250k ^{1, 2}	15.3%	3.4%	- 3
% FA attrition rate >1m ^{1, 2}	17.4%	2.9%	- 🔌
Advisor productivity			
Invested assets / FA ³ (million)	94	108	15%
Revenue / FA (thousand)	645	870	35%
Income statement			
Invested assets (billion)	663	754	14%
Revenues (million)	5,139	5,966	16%
Pre-tax (million)	30	573	1810%
WMA NNM (billion)	(10.7)	13.8	230%



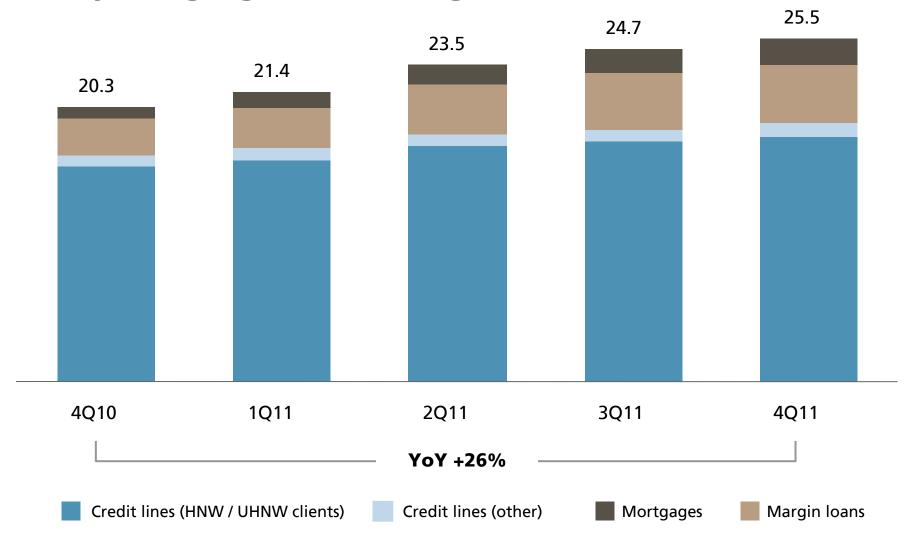
Improving our mix with client-centric solutions is a focus





Wealth Management Americas—lending balances (USD)

Prudently managed growth in lending balances...

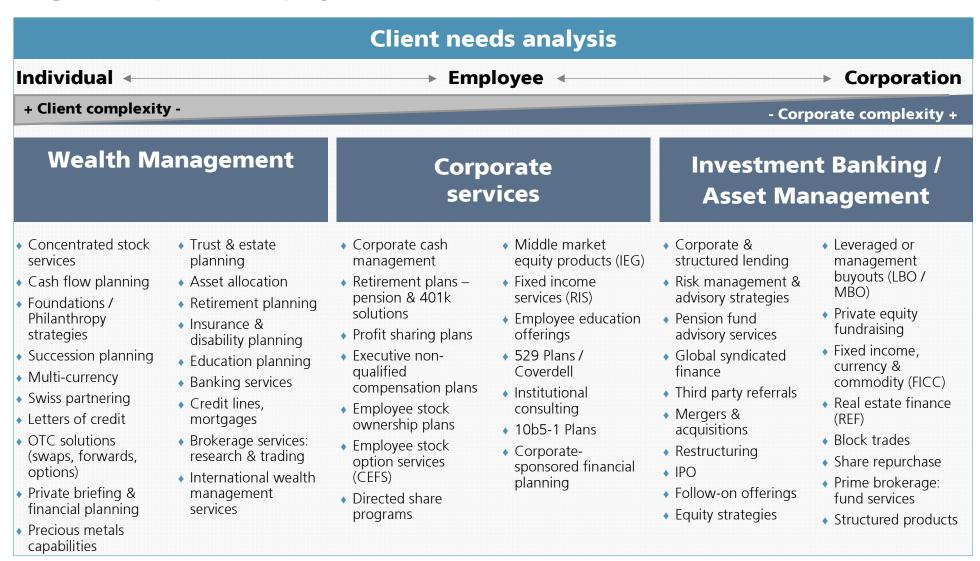


...with substantial capacity to grow and drive net interest income



We can do more for our best clients by **Delivering the Firm**

At UBS, we have access to the resources and expertise needed to meet a full range of corporate, employee, and individual needs







Wealth Management Americas

Brian Hull

Vice Chairman Wealth Management Americas



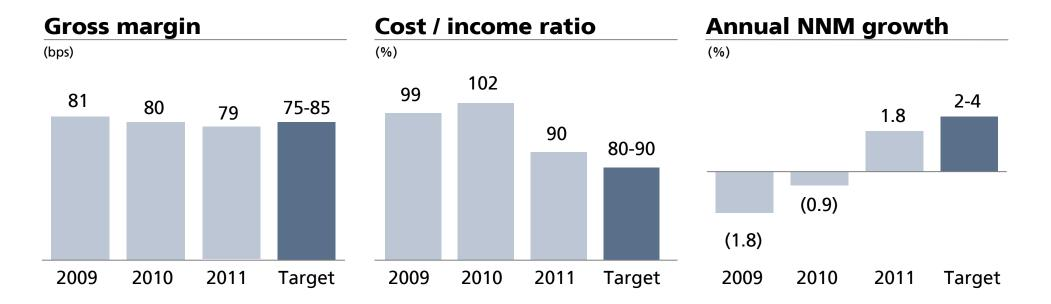


Appendix



We are confident we will achieve our targets¹

Recent success supports confidence in growth ambitions





Continued industry-leading advisor productivity

Highest revenue per FA and IA per FA

