

UBS ATS Monthly Volume Summary March 2024

UBS ATS facilitates interaction among equity orders received from a broad range of clients and market participants, including institutional clients using UBS algorithms, broker-dealers, UBS trading desks, market makers, retail brokers, and active traders (sometimes referred to as High Frequency Traders of "HFT").

Key Performance Metrics¹

| • | |
|--|------------------|
| Average daily matched shares: | 205,416,974 |
| Average daily matched notional: | \$13,820,283,420 |
| Total Symbols Active: | 11,128 |
| Total Symbols Traded: | 9,755 |
| Peak daily matched shares: | 237,740,408 |
| Average Price Improvement Per Share ² : | \$0.0239 |
| Percentage of shares that received price improvement ² : | 80.65% |
| Average Trade Size: | 80 |
| Average Total executed shares per order: | 99 |
| Executed share percentage at midpoint: | 54.60% |
| Percentage of volume executed versus UBS Principal orders ³ : | 3.34% |
| | |

Executed Block Metrics⁴

| Average daily volume block % >=10k shares: | 3.30% |
|--|--------------|
| Average daily value block %>=200k notional: | 3.35% |
| Average daily volume demi-block % >=2k-9,999 shares: | 7.98% |
| Average daily value demi-block % >=\$100k-200k: | 2.76% |
| Peak executed shares in a single print: | 500,000 |
| Peak executed notional in a single print: | \$20,794,723 |

Order Block Metrics⁵

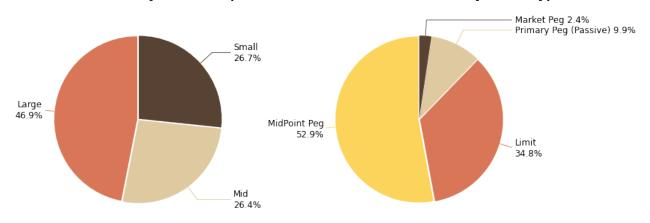
| Average daily Order block % >=10k shares: | 31.18% |
|---|--------|
| Average daily Order block %>=200k notional: | 30.12% |
| Average daily Order demi-block % >=2k-9,999 shares: | 24.41% |
| Average daily Order demi-block % >=\$100k-200k: | 14.06% |

Conditional Indication (CI) Metrics⁶

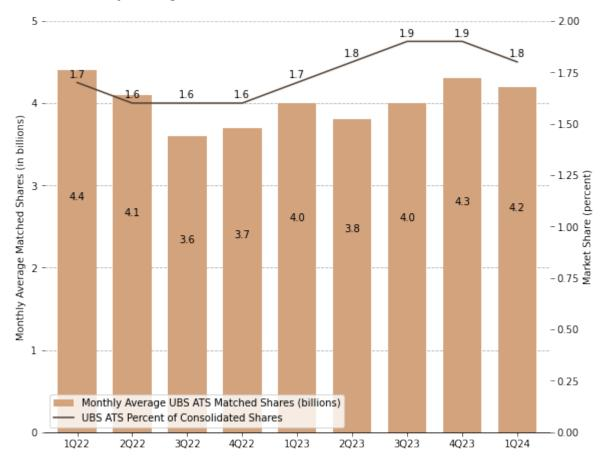
| Average Conditional Indication Quantity: | 4,227 |
|--|-----------|
| Average Conditional Indication Minimum Quantity: | 822 |
| Average Conditional Indication Notional Value: | \$196,311 |
| Average Firm Up Quantity: | 2,540 |
| Average Firm Up Minimum Quantity: | 505 |
| Average Executed Quantity: | 413 |
| Average Executed Notional: | \$21,988 |

Executed Shares by Market Cap

Executed Shares by Order Type

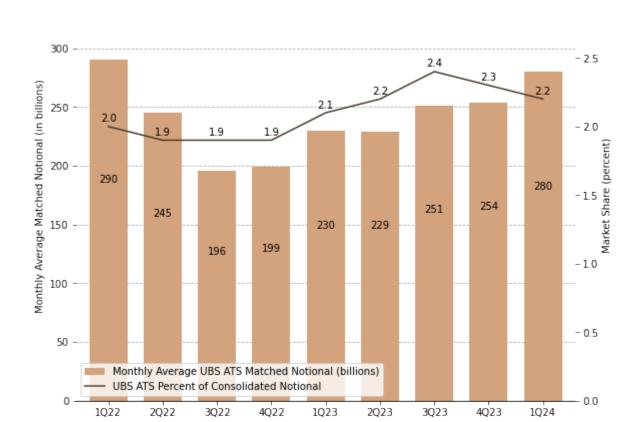


UBS ATS Monthly Average Matched Shares, Q1 2022 - March 2024



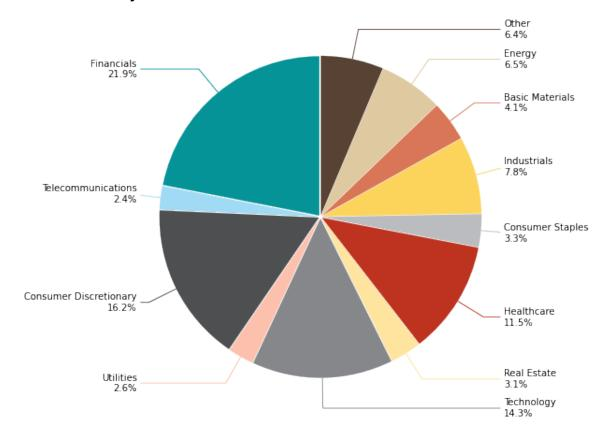
UBS ATS Monthly Average Matched Notional, Q1 2022 - March 2024

350

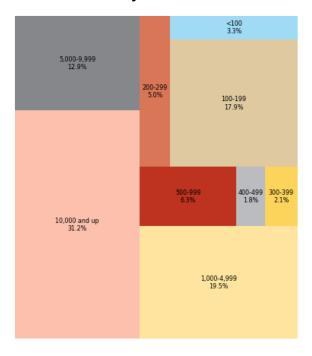


- 3.0

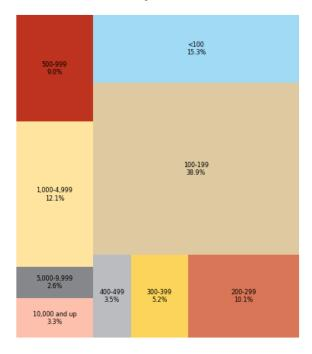
Executed Shares by Sector



Ordered Shares by Size Bucket

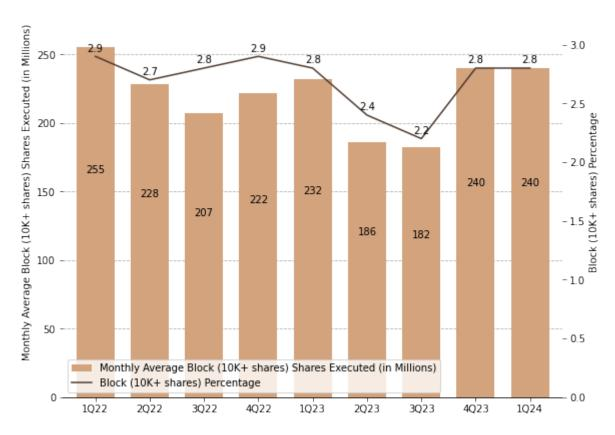


Executed Shares by Size Bucket

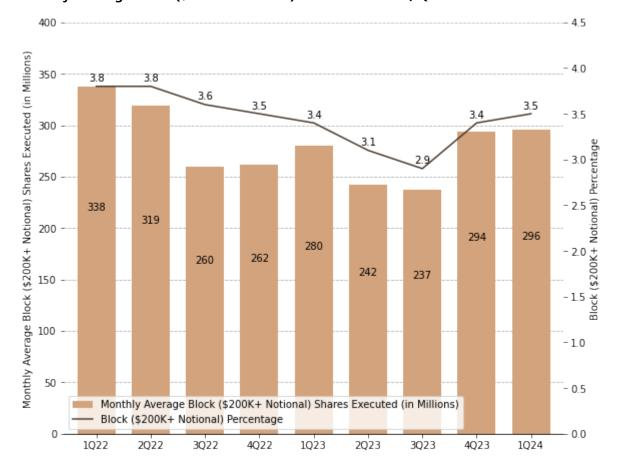


Monthly Average Block (10K+ shares) Shares Executed, Q1 2022 - March 2024





Monthly Average Block (\$200K+ notional) Shares Executed, Q1 2022 - March 2024



Endnotes:

- 1. All share and notional numbers disclosed reflect a single count methodology
- 2. Price Improvement is an execution at any price less than the NBO for buy orders and greater than the NBB for sell orders
- 3. For purposes of these statistics, the term "UBS Principal orders" means any order for an account that is owned by an entity within the UBS Investment Bank Division
- 4. Due to standard rounding to the nearest one tenth of a percent, the percentages stated in bar charts may differ from actual percentage values.

5. ADV Block Execution Calculations

- ADV Block % (>=10,000 shares) = total shares executed where the share quantity of the execution is >=10,000 shares, divided by the total shares executed in UBS ATS
- ADV Block % (>=\$ 200k notional) = total shares executed where the notional of the execution is >=\$ 200k notional, divided by the total shares executed in UBS ATS
- ADV Demi-Block % (>=2,000–9,999 shares) = total shares executed where the share quantity of the execution is >=2,000 shares, and < 10,000 shares, divided by the total shares executed in UBS ATS
- ADV Demi-Block % (>=\$ 100k-\$ 200K notional) = total shares executed where the notional of the execution is >=\$ 100k notional, and < \$ 200k notional, divided by the total shares executed in UBS ATS

6. ADV Block Order Calculations

- ADV Block % (>=10,000 shares) = total shares ordered where the share quantity of the order is >=10,000 shares, divided by the total shares ordered in UBS ATS
- ADV Block % (>=\$ 200k notional) = total shares ordered where the notional of the order is >=\$ 200k notional, divided by the total shares ordered in UBS ATS
- ADV Demi-Block % (>=2,000-9,999 shares) = total shares ordered where the share quantity of the order is >=2,000 shares, and <10,000 shares, divided by the total shares ordered in UBS ATS
- ADV Demi-Block % (>=\$ 100k-\$ 200K notional) = total shares ordered where the notional of the order is >=\$ 100k notional, and < \$ 200k notional, divided by the total shares ordered in UBS ATS
- 7. Conditional Indications (CIs) represent an intent to trade, specifying a security, a side (buy or sell), a price, a quantity and a minimum executable quantity.

Stated percentages may not sum to 100% due to rounding practices. Average daily statistics are rounded down to the nearest whole number.

Issued in the US by UBS Securities LLC, member NYSE, FINRA, SIPC.

UBS ATS

203-719-3775

ats@ubs.com

www.ubs.com/ats