

Fixed Income Default Study

2023 – UBS Asset Management



Fixed Income Default Study – 2023

Contents

Introduction	3
UBS-AM Default study	4

Introduction

This paper examines our bottom-up default outlook and total return forecasts for 2023. The fixed income default study is based on a proprietary, bond by bond analysis conducted by our dedicated team of credit analysts. The team utilises reference indices to form a comprehensive, bottom-up estimate of defaults and distressed exchanges by industry.

Key takeaways

Expected default rate	UBS-AM 2023
EUR HY	3.4%
US High Yield	3.3%
EMD Corporates	1.9%
EMD High Yield Corporates	4.3%
Asia ex-Japan	0.7%
Asia ex-Japan High Yield	3.9%

Source: UBS Asset Management, 31 December 2022

- We forecast defaults in developed markets to increase from last year's all-time lows, but remain below long-term trends:
 - Euro high yield at 3.4% driven by expected weaker fundamentals and higher rates, but mitigated by the fact that there are relatively limited refinancing needs. These forecasts range in the middle compared to those of a selection of sell-side strategists.
 - US high yield at 3.3%, towards the lower end of forecasts from the same selection of sell-side strategists.
- In Asia ex-Japan, we expect a modest 0.7% default rate.
 Focussing only on high yield issuers, our projected default rate is 3.9%.
- For emerging market (EM) corporates, we expect a 1.9% default rate, or 4.3% when considering only high yield.
- Our projections for EM corporates and Asia ex-Japan are lower, largely due to improved sentiment in the Chinese property market.

These projections translate into the following total return forecasts (also taking into account our rates and spreads forecast):

- US high yield looks to have a high return potential with relatively limited downside risk.
- Asia high yield appears to be the highest potential return sector, albeit with the potential for a wide dispersion.
- In Euro high yield, the absolute yield level in local currency is lower due to lower EUR rates. However, it still looks attractive given the market is higher in quality compared to US high yield. At the current yield level, we see a nice cushion to mitigate any potential adverse movements in rates and spreads, thus expecting an outperformance over EUR IG by 1.5-2%.

Total return forecast for 2023

US High Yield	9–12%
Euro High Yield	2–8%
Asia High Yield	3–22%
EM Corporates	8–10%

Source: UBS Asset Management, 31 December 2022

UBS-AM Default study

EUR High Yield defaults expected to be 3.4% (EUR mm)

Our forecast for Euro high yield default rates to increase from 2022 historical lows reflects our expectations that weakening demand and compressed margins will impact fundamentals. However, many corporate issuers took advantage of suppressed rates in recent years to extend maturity schedules and so defaults should remain below long-term averages. Looking beyond next year, if primary markets remain unaccommodating and interest rates elevated, default rates could step up in light of significant refinancing requirements in 2024-2025.

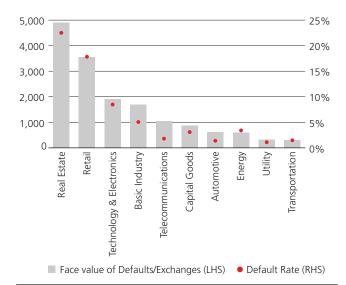
The key negative sector outliers in 2023 are likely to be real estate and retail, both of which are heavily influenced by single issuers with large and complex debt structures.

US high yield defaults expected to be 3.3% (USD mm)

As with the European forecast, US default rates should increase this year. However, our analysts are somewhat more optimistic than the market consensus as we expect several stressed names with 2023 and 2024 maturities to work towards refinancing. Credit fundamentals appear to be skewed to the downside, and we expect slowing demand as the Federal Reserve's actions take hold.

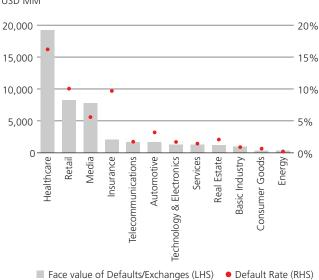
The key negative sector outliers are healthcare and retail: the healthcare forecast is influenced by a single sizeable constituent, while retail reflects broad-based weakness.

Euro high yield projected default rates, by sector EUR MM



Source: UBS Asset Management, 31 December 2022 The bars represent the USD/EUR amount of total defaults per sector or geography based on the original face value. The dots represent the expected default rate by industry or geography.

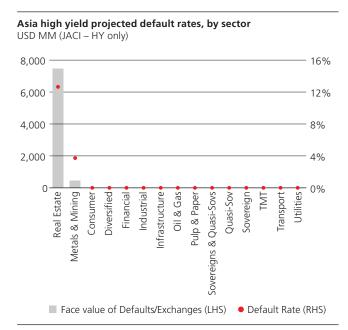
US high yield projected default rates, by sector USD MM



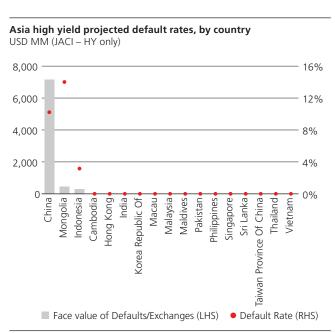
Source: UBS Asset Management, 31 December 2022 The bars represent the USD/EUR amount of total defaults per sector or geography based on the original face value. The dots represent the expected default rate by industry or geography.

Asia ex-Japan high yield defaults expected to be 3.9% (USD mm)

Within Asia ex-Japan, our forecast is considerably lower than last year. The key difference is the far more favourable outlook for Chinese Real Estate (given the shift in property policy), improved conditions onshore (given the reopening from Zero-COVID) and the fact that a significant number of property developers have already fallen out of the index in 2022 due to default or restructuring.



Source: UBS Asset Management, 31 December 2022 The bars represent the USD/EUR amount of total defaults per sector or geography based on the original face value. The dots represent the expected default rate by industry or geography.

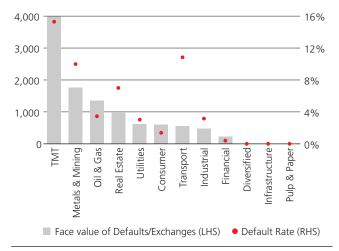


Source: UBS Asset Management, 31 December 2022 The bars represent the USD/EUR amount of total defaults per sector or geography based on the original face value. The dots represent the expected default rate by industry or geography.

Emerging market high yield corporate defaults expected to be 4.3% (USD mm)

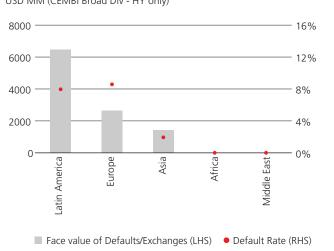
We expect an improvement in the default rate compared to 2022. Note that our forecast is below those of several sell-side strategists; this reflects our view that many of the stressed rated (CCC+ and below) names with no maturities in 2023 will muddle through the year. Geographically, the Asian high yield default rate of 1.9% is primarily driven by China property, the European default rate of 8.6% by the remaining Ukrainian names in the index, and the Latin American default rate of 8.0% by a group of TMT issuers across several countries (idiosyncratic issues).

EM corporates projected default rates, by sector USD MM (CEMBI Broad Div - HY only)



Source: UBS Asset Management, 31 December 2022 The bars represent the USD/EUR amount of total defaults per sector or geography based on the original face value. The dots represent the expected default rate by industry or geography.

EM corporates projected default rates, by region USD MM (CEMBI Broad Div - HY only)



Source: UBS Asset Management, 31 December 2022 The bars represent the USD/EUR amount of total defaults per sector or geography based on the original face value. The dots represent the expected default rate by industry or geography.

UBS-AM Default study

The Fixed Income Investment Forum is broadly constructive on high yield and emerging markets overall, and we forecast expected total returns to be positive for these sectors even in a negative scenario in 2023. Our base case is for Asia high yield to generate returns of up to 22%, albeit with high volatility and dispersion potential, followed by US high yield with an attractive range between 9-12% and Euro high yield between 2-8%. EM corporates is expected to return between 8-10%.

For marketing and information purposes by UBS. For global professional / qualified / institutional clients and investors.

This document does not replace portfolio and fund-specific materials. Commentary is at a macro or strategy level and is not with reference to any registered or other mutual fund.

Americas

The views expressed are a general guide to the views of UBS Asset Management as of January 2023. The information contained herein should not be considered a recommendation to purchase or sell securities or any particular strategy or fund. Commentary is at a macro level and is not with reference to any investment strategy, product or fund offered by UBS Asset Management. The information contained herein does not constitute investment research, has not been prepared in line with the requirements of any jurisdiction designed to promote the independence of investment research and is not subject to any prohibition on dealing ahead of the dissemination of investment research. The information and opinions contained in this document have been compiled or arrived at based upon information obtained from sources believed to be reliable and in good faith. All such information and opinions are subject to change without notice. Care has been taken to ensure its accuracy but no responsibility is accepted for any errors or omissions herein. A number of the comments in this document are based on current expectations and are considered "forward-looking statements." Actual future results, however, may prove to be different from expectations. The opinions expressed are a reflection of UBS Asset Management's best judgment at the time this document was compiled, and any obligation to update or alter forward-looking statements as a result of new information, future events or otherwise is disclaimed. Furthermore, these views are not intended to predict or guarantee the future performance of any individual security, asset class or market generally, nor are they intended to predict the future performance of any UBS Asset Management account, portfolio or fund.

EMEA

The information and opinions contained in this document have been compiled or arrived at based upon information obtained from sources believed to be reliable and in good faith, but is not guaranteed as being accurate, nor is it a complete statement or summary of the securities, markets or developments referred to in the document. UBS AG and / or other members of the UBS Group may have a position in and may make a purchase and / or sale of any of the securities or other financial instruments mentioned in this document. Before investing in a product please read the latest prospectus carefully and thoroughly. Units of UBS funds mentioned herein may not be eligible for sale in all jurisdictions or to certain categories of investors and may not be offered, sold or delivered in the United States. The information mentioned herein is not intended to be construed as a solicitation or an offer to buy or sell any securities or related financial instruments. Past performance is not a reliable indicator of future results. The performance shown does not take account of any commissions and costs charged when subscribing to and redeeming units. Commissions and costs have a negative impact on performance. If the currency of a financial product or financial service is different from your reference currency, the return can increase or decrease as a result of currency fluctuations. This information pays no regard to the specific or future investment objectives, financial or tax situation or particular needs of any specific recipient. The details and opinions contained in this document are provided by UBS without any guarantee or warranty and are for the recipient's personal use and

information purposes only. This document may not be reproduced, redistributed or republished for any purpose without the written permission of UBS AG. This document contains statements that constitute "forward-looking statements", including, but not limited to, statements relating to our future business development. While these forward-looking statements represent our judgments and future expectations concerning the development of our business, a number of risks, uncertainties and other important factors could cause actual developments and results to differ materially from our expectations.

IJК

Issued in the UK by UBS Asset Management (UK) Ltd. Authorised and regulated by the Financial Conduct Authority.

ΔΡΔΟ

This document and its contents have not been reviewed by, delivered to or registered with any regulatory or other relevant authority in APAC. This document is for informational purposes and should not be construed as an offer or invitation to the public, direct or indirect, to buy or sell securities. This document is intended for limited distribution and only to the extent permitted under applicable laws in your jurisdiction. No representations are made with respect to the eligibility of any recipients of this document to acquire interests in securities under the laws of your jurisdiction. Using, copying, redistributing or republishing any part of this document without prior written permission from UBS Asset Management is prohibited. Any statements made regarding investment performance objectives, risk and/or return targets shall not constitute a representation or warranty that such objectives or expectations will be achieved or risks are fully disclosed. The information and opinions contained in this document is based upon information obtained from sources believed to be reliable and in good faith but no responsibility is accepted for any misrepresentation, errors or omissions. All such information and opinions are subject to change without notice. A number of comments in this document are based on current expectations and are considered "forward-looking statements". Actual future results may prove to be different from expectations and any unforeseen risk or event may arise in the future. The opinions expressed are a reflection of UBS Asset Management's judgment at the time this document is compiled and any obligation to update or alter forward-looking statements as a result of new information, future events, or otherwise is disclaimed. You are advised to exercise caution in relation to this document. The information in this document does not constitute advice and does not take into consideration your investment objectives, legal, financial or tax situation or particular needs in any other respect. Investors should be aware that past performance of investment is not necessarily indicative of future performance. Potential for profit is accompanied by possibility of loss. If you are in any doubt about any of the contents of this document, you should obtain independent professional advice.

Australia

This document is provided by UBS Asset Management (Australia) Ltd, ABN 31 003 146 290 and AFS License No. 222605.

China

The securities may not be offered or sold directly or indirectly in the People's Republic of China (the "PRC"). Neither this document or information contained or incorporated by reference herein relating to the securities, which have not been and will not be submitted to or approved/ verified by or registered with the China Securities Regulatory Commission ("CSRC") or other relevant governmental authorities in the PRC pursuant to relevant laws and regulations, may be supplied to the public in the PRC or used in connection with any offer for the subscription or sale of the Securities in the PRC. The securities may only be offered or sold to the PRC investors that are authorized to engage in the purchase of Securities of the type being offered or sold. PRC investors are responsible for obtaining all relevant government regulatory approvals/licenses, verification and/or registrations themselves, including, but not limited to, any which may be required from the CSRC, the State Administration of Foreign Exchange and/or the China Banking Regulatory Commission, and complying with all relevant PRC regulations, including, but not limited to, all relevant foreign exchange regulations and/or foreign investment regulations.

Hong Kong

This document and its contents have not been reviewed by any regulatory authority in Hong Kong. No person may issue any invitation, advertisement or other document relating to the Interests whether in Hong Kong or elsewhere, which is directed at, or the contents of which are likely to be accessed or read by, the public in Hong Kong (except if permitted to do so under the securities laws of Hong Kong) other than with respect to the Interests which are or are intended to be disposed of only to persons outside Hong Kong or only to "professional investors" within the meaning of the Securities and Futures Ordinance (Cap. 571) and the Securities and Futures (Professional Investor) Rules made thereunder.

Japan

This document is for informational purposes only and is not intended as an offer or a solicitation to buy or sell any specific financial products, or to provide any investment advisory/management services.

Korea

The securities may not be offered, sold and delivered directly or indirectly, or offered or sold to any person for re-offering or resale, directly or indirectly, in Korea or to any resident of Korea except pursuant to the applicable laws and regulations of Korea, including the Capital Market and Financial Investment Business Act and the Foreign Exchange Transaction Law of Korea, the presidential decrees and regulations thereunder and any other applicable laws, regulations or rules of Korea. UBS Asset Management has not been registered with the Financial Services Commission of Korea for a public offering in Korea nor has it been registered with the Financial Services Commission for distribution to non-qualified investors in Korea.

Malaysia

This document is sent to you, at your request, merely for information purposes only. No invitation or offer to subscribe or purchase securities is made by UBS Asset Management as the prior approval of the Securities Commission of Malaysia or other regulatory authorities of Malaysia have not been obtained. No prospectus has or will be filed or registered with the Securities Commission of Malaysia.

Singapore

This document has not been registered with the Monetary Authority of Singapore pursuant to the exemption under Section 304 of the SFA. Accordingly, this document may not be circulated or distributed, nor may the Securities be offered or sold, whether directly or indirectly, to any person in Singapore other than (i) to an institutional investor pursuant to Section 304 of the SFA.

Taiwar

This document and its contents have not been reviewed by, delivered to or registered with any regulatory or other relevant authority in the Republic of China (R.O.C.). This document is for informational purposes and should not be construed as an offer or invitation to the public, direct or indirect, to buy or sell securities. This document is intended for limited distribution and only to the extent permitted under applicable laws in the Republic of China (R.O.C.). No representations are made with respect to the eligibility of any recipients of this document to acquire interests in securities under the laws of the Republic of China (R.O.C.).

Source for all data and charts (if not indicated otherwise): UBS Asset Management.

The key symbol and UBS are among the registered and unregistered trademarks of UBS



© UBS 2023. All rights reserved. www.ubs.com/am For global professional / qualified /institutional clients and investors.

