# Macro Monthly

For global professional / qualified / institutional clients and investors and US individual investors. For marketing purposes.

UBS Asset Management | Economic insights and asset class attractiveness January 2023



**Evan Brown** Head of Multi-Asset Strategy Investment Solutions



**Luke Kawa**Director
Investment Solutions

## Picking our spots

#### **Highlights**

- We are more optimistic on global economic activity than consensus in 2023.
- The US labor market, and in turn consumption, will remain solid, in our view, with global growth supported by improving conditions abroad, particularly in China.
- A better-than-expected economy is not all good news for all markets. Higher rates for longer means ongoing de-risking in more expensive equity markets, namely the U.S.
- We believe emerging market equities have asymmetric upside to better-thanexpected global activity fueled in part by China's reopening, given cheap valuations and depressed earnings expectations.
- In addition, we favor short-term US Investment Grade credit given the substantial income available at relatively low duration risk.

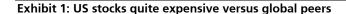
We come into 2023 with an outlook for the global economy that is more optimistic than consensus. The economy will bend, as the lagged effects of substantial monetary tightening filter through into the economy. But the economy will not break, as nominal and real incomes remain resilient. Moreover, 2022's headwinds – Europe embroiled in an energy crisis, and zero–COVID-19 policies weighing on Chinese activity – are shifting to be tailwinds for global growth in the first half of this year.

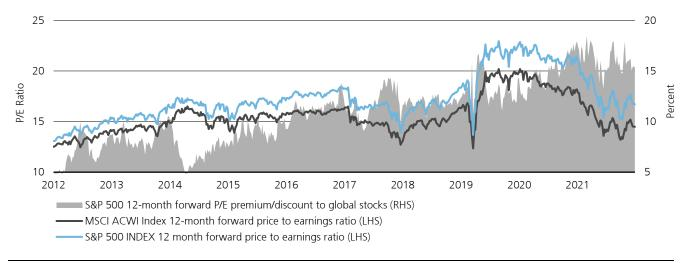
Still, a better-than-expected economy is not all good news for all markets. Resilient labor markets means wages stay elevated, meaning central banks keep rates elevated for some time. Higher rates for longer means ongoing de-risking in more expensive equity markets, namely the growth-biased US market. When it comes to taking risk in 2023, we prefer to pick our spots, allocating capital where cyclicality is more pronounced, like China. In our overall allocation, we prefer high grade credit over equities entering the year, as higher all-in yields have shifted the relative attractiveness for risk assets.

#### Macro view

The US consumer is the lynchpin of the global economy. Real spending in the US increased at a solid pace in 2022 despite surging inflation thanks to elevated levels of excess savings and strong nominal wage growth. In 2023, the US consumer starts the year with an extra boost in the form of much lower gasoline prices compared to mid-2022.

We do not anticipate a significant deterioration in the US job market – a prerequisite for a retrenchment in real consumption – to happen any time soon. Resilience in the services sector has kept a host of labor market metrics (including payrolls, wage growth and initial jobless claims) at very robust levels even amid some softening in goods sector activity as well as layoffs in the technology sector. Excess savings will be depleted for lower income households, but high-income earners, who are the biggest spenders overall, continue to spend in the services sector. Consumers and businesses have had





Source: UBS-AM, Bloomberg. Data as of December 26, 2022.

the opportunity to term out debt at extremely low interest rates, making them less rate sensitive than has historically been the case. Higher social security payments and fiscal transfers from state and local governments should also cushion the economy.

An unfaltering US consumer is putting a floor under the growth outlook that is being reinforced by these global tailwinds of Chinese mobility and improving European energy access – especially the former.

#### Stocks ≠ economy

There is one key theme from 2022 we expect will carry over into 2023: the stock market is not the economy. In 2022, the positive impact of strong nominal growth for corporate profits was completely overwhelmed by the most aggressive monetary tightening from the Federal Reserve in more than four decades. Higher rates caused a massive valuation compression.

This trend may be poised to continue in 2023. A more resilient growth environment and still tight labor market means central banks will likely keep rates higher for longer. We believe a continuation of downward pressure on valuations would be primarily a problem for US equities, which comprise about 60% of global equities at the index level and trade at a forward 12-month price-to-earnings ratio approximately 15% above the broad market.

During the pre-pandemic economic cycle, the increasing valuation premium of US stocks relative to their global counterparts could be somewhat justified by their consistent earnings outperformance. However, recent profit revisions have been more negative for US stocks than their global peers. This dynamic leaves US stocks vulnerable to another leg of valuation compression to bring equity multiples closer towards the global average.

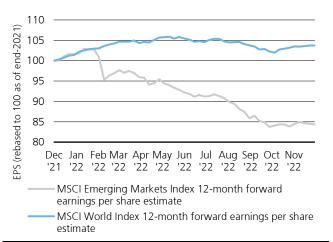
In our view, there are much more attractive ways to benefit from surprisingly resilient activity than equities at the index level. Within equities, we favor emerging markets (EM) over developed markets (DM), and also find short-term US investment grade (IG) credit attractive.

#### **Emerging Markets > Developed Markets**

The most meaningful change to the global backdrop over the past three months is China's abandonment of zero–COVID-19 policies. This about-face may cause some acute near-term challenges to activity as public health outcomes deteriorate. But it also means that investors will likely have much more visibility to price in an upcoming rebound in Chinese consumption.

The removal of mobility restrictions and spread of the virus in China are playing out faster than we had anticipated. Already, there are signs that the cities hit the worst and hardest by the recent wave are seeing a pickup in mobility. As a durable reopening takes shape, we anticipate that valuations and earnings expectations for Chinese equities will continue to move higher.

Exhibit 2: Earnings estimates for EM already discounting a lot of profits pain



Source: UBS-AM, Bloomberg. Data as of December 26, 2022.

9 8 7 6 Percent 5 4 3 2 1 0 Dec-12 Dec-13 Dec-14 Dec-15 Dec-16 Dec-17 Dec-18 Dec-19 Dec-20 Dec-21 Difference - MSCI ACWI 12-month forward earnings yield Bloomberg US Corporate 1-3 Yr Yield To Worst

Exhibit 3: Short-term US investment grade credit attractively valued relative to global stocks

Source: UBS-AM, Bloomberg. Data as of December 26, 2022.

China's elevated weighting in major indexes of emerging market equities drives our view that EM equities will outperform their DM counterparts. Even though China's reopening is primarily a story of recovering domestic consumption, we believe it will still produce positive, but measured, spillovers for its trading partners as well as commodities. Emerging markets have already derated and had meaningful earnings cuts. We believe that means they are less susceptible to additional downside if economic growth disappoints, and have asymmetric upside if cyclical upside is underestimated.

#### **Carrying on**

The income available in short-term US investment grade (IG) credit is compelling, in our view, on both an outright basis and relative to Global stocks, and in particular, US stocks.

The spread between the earnings yield on global equities (~7%) and the yield-to-worst for 1-3 year IG US credit (~5.25%) is quite narrow vs recent history. This suggests that investors are getting relatively little extra compensation by moving to a riskier and longer-duration part of the capital structure (from near-term debt to equity).

The corporate credit curve is also very flat due to the inversion of the US Treasury curve, which allows for a similar amount of income to be generated in short-term (vs. longer-term corporate credit) with far less duration risk. Corporate fundamentals, particularly interest coverage ratios, also suggest US companies are in a healthy place and would remain so even if profits moderate somewhat.

Conversely, the range of scenarios for equities are quite wide, with an unfavorable risk-reward profile. Even if activity and earnings hold up well, stocks still have to contend with expensive valuations relative to bonds and discount rates that are unlikely to move much lower in such a backdrop – so upside is relatively capped. Meanwhile, in the event our optimistic view on the economy is wrong, the downside for stocks is likely much more significant than for short-term US Investment Grade credit, outside of any unexpected, extreme negative shock.

#### Conclusion

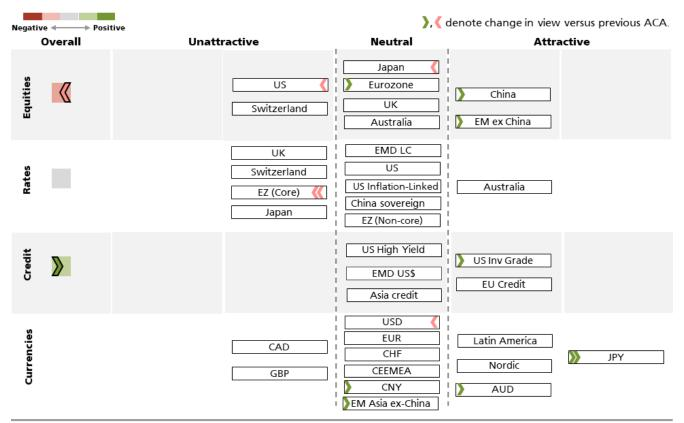
Carry and cyclicality are our preferred exposures for the start of 2023 as the US labor market remains resilient while China reopens and Europe's energy crisis abates.

We believe emerging markets are well-positioned to outperform developed markets if activity exceeds low expectations amid a durable recovery in Chinese consumption. On a sector basis, we also prefer energy and financials.

Short-term US IG credit is particularly attractive given high coupons and relatively low near-term domestic recession risk, in our view. Elsewhere, given our view that the US dollar is rangebound, but with a bias lower from here, we also favor positive carry long positions in Mexican peso. Our most preferred currency is the Japanese yen. The recent move from the Bank of Japan to increase how high the 10-year yield can trade is, in our view, a catalyst that will allow a long-inexpensive currency to have an extended, powerful period of mean reversion. The yen also serves as a useful risk-off hedge if growth deteriorates more than we expect.

#### Asset class attractiveness (ACA)


The chart below shows the views of our Asset Allocation team on overall asset class attractiveness as of January 5, 2023. The colored squares on the left provide our overall signal for global equities, rates, and credit. The rest of the ratings pertain to the relative attractiveness of certain regions within the asset classes of equities, rates, credit and currencies. Because the ACA does not include all asset classes, the net overall signal may be somewhat negative or positive.



Source: UBS Asset Management Investment Solutions Macro Asset Allocation Strategy team as of January 5, 2023. Views, provided on the basis of a 3-12 month investment horizon, are not necessarily reflective of actual portfolio positioning and are subject to change.



Asset Class	Overall/ relative signal	UBS Asset Management's viewpoint
Global Equities	•	<ul> <li>In our view, the risk-reward proposition for global equities is less attractive than for high grade credit. Stocks remain expensive versus bonds based on the equity risk premium, and we believe earnings estimates are biased lower from here.</li> <li>Importantly, US stocks still account for nearly 60% of global equities, and remain richly valued while also displaying underwhelming earnings revisions.</li> <li>We are more optimistic on global economic activity than consensus for 2023, but there are better ways to express this view than through equities at the index level. We prefer regions where both monetary and fiscal policy are still highly accommodative, like China, as well as sectors such as financials and energy.</li> </ul>
US Equities	•	<ul> <li>US stocks have been relatively expensive for a long time, but this valuation premium was justified by superior profit growth.</li> <li>Recent earnings revisions are more negative for US stocks than for global equities. US stocks are particularly vulnerable to a negative re-rating relative to global equities given this catalyst of earnings outperformance shifting to underperformance.</li> <li>US equities are also more acyclical and would likely fare poorly versus global equities if activity surprises to the upside, led by a durable Chinese economic reopening.</li> </ul>
Ex-US Developed market Equities		<ul> <li>Non-US developed market equities are attractively valued but also highly cyclical. There is a lot of variation between DM equity markets based on differing domestic policy stances and degrees of vulnerability to external headwinds.</li> <li>We have high conviction that the yen will appreciate, which diminishes the attractiveness of Japanese stocks in local currency terms. Equities are buoyed by strong domestic fiscal support, which may be reinforced by surprising strength in real activity globally if our optimistic economic view comes to pass.</li> <li>Success in securing natural gas and a milder start to winter have reduced left-tail outcomes for European equities. However, the ECB is committed to bringing policy rates well into restrictive territory amid a recession, which should limit how much valuations can improve.</li> </ul>
Emerging Markets (EM) Equities (ex-China)		<ul> <li>While China's reopening is primarily a story of recovering domestic consumption, we believe it will still produce positive, but measured, spillovers for its trading partners as well as commodities.</li> <li>Broadly speaking, EM equities have both re-rated to the downside and have seen larger negative revisions to earnings than DM equities, which limits the scope for relative underperformance versus global equities going forward, in our view.</li> </ul>
China Equities	•	<ul> <li>The swift abandonment of zero–COVID-19 policies is paving the way for China's economic recovery and the outperformance of domestic risk assets. The removal of mobility restrictions is also being accompanied by more thorough support for the property sector, which bolsters our conviction that economic activity and earnings will improve meaningfully from 2022 to 2023.</li> <li>In the very near term, activity is likely to remain sluggish because of the rapid growth in COVID-19 cases, but investors will likely be willing to look through this softness, in our view.</li> <li>We are closely monitoring geopolitical tensions between US and China, as these carry left-tail risks to both operating performance and valuations.</li> </ul>
Global Duration		<ul> <li>Long-term bond yields should be rangebound due to the combination of enduring recession risks, sticky-high inflationary pressures, and US labor market resilience.</li> <li>Central banks' commitment to tightening – albeit at a slower pace – should drive even more flattening of yield curves.</li> </ul>



Asset Class	Overall/ relative signal	UBS Asset Management's viewpoint
US Bonds		<ul> <li>US Treasuries remain the world's preeminent safe haven and top source of risk-free yield. The Federal Reserve is poised to take rates to a sufficiently restrictive territory in order to quell inflationary pressures, even if this damages the labor market and puts the expansion in jeopardy. In our view, the Fed will continue to slow the pace of tightening, but the bar to stop hikes completely will require more slowing of inflation that is broad-based (in both goods and services) and corroborated by a cooling off of the job market.</li> <li>The enduring strength of the domestic jobs market is the critical US-centric downside risk to Treasuries. The lack of softening across many labor market metrics despite aggressive tightening, relatively elevated energy prices, and the retrenchment in global factory activity is putting the Federal Reserve on a path to keep interest rates higher for longer.</li> </ul>
Ex-US Developed-market Bonds	•	<ul> <li>Outside the US, the threats of stagflation and recession are more pronounced. The European Central Bank is preparing to start quantitative tightening in Q1 while telegraphing a terminal policy rate above 3%. A new tool – the Transmission Protection Instrument – aims to compress unwarranted widening in periphery spreads relative to the core via asset purchases in order to increase the scope for rate hikes.</li> <li>The Bank of England's apparent reluctance to deliver too much more policy tightening despite high wage growth and inflation is raising the probability that inflation risk is rerated higher. The Sunak government has outlined a spending plan that involves some fiscal consolidation, but much of this is back-loaded.</li> <li>The Bank of Japan's recent expansion of its yield curve control range is a meaningful step towards a monetary tightening campaign in light of more entrenched inflationary pressures, in our view.</li> </ul>
US Investment Grade (IG) Corporate Debt	•	<ul> <li>US IG all-in yields have become much more attractive given the rise in risk-free rates as well as widening spreads. We believe shorter-maturity IG debt is particularly attractive given the flat corporate curve and substantial income opportunity, especially given our view that the economy will remain resilient in the near term.</li> </ul>
US HY Corporate Debt		<ul> <li>High yield spreads have widened materially from their mid-2021 lows. However, spreads are not close to levels that prevailed at the peak of growth scares in 2011 and early 2016. Global recession risks are as high now as they were during those periods.</li> </ul>
Emerging Markets Debt US dollar Local currency	:	<ul> <li>We have a neutral view on emerging market dollar-denominated bonds due to the balance of carry opportunity and duration risk, which are offset by downside risks to growth.</li> <li>A more positive carry backdrop for EM local bonds following rate hikes delivered well before developed-market central banks has increased the resilience of this asset class even in the face of aggressive global tightening.</li> </ul>
China Sovereign		<ul> <li>Chinese bonds have been moving from a high yielder among major economies to a low yielder, diminishing the attractiveness of government bonds somewhat.</li> <li>However, the appeal of Chinese government bonds is bolstered by their defensive characteristics, which are not shared by much of the EM universe, as well as their low beta to global bond indices.</li> </ul>
Currency		— We believe the US dollar has peaked, and has transitioned to an environment in which the USD is rangebound to lower. The catalysts for sustained USD depreciation (Fed tightening cycle over, fading energy pressures on Europe, and an end to China's zero-COVID policy) are starting to materialize. The Japanese yen is our most preferred currency given cheap valuations, BoJ tightening, and hedging properties. Some EMFX, like the Mexican peso, are poised to outperform select G10 FX like the British pound and New Zealand kiwi given attractive carry.

Source: UBS Asset Management. As of January 5, 2023. Views, provided on the basis of a 3-12 month investment horizon, are not necessarily reflective of actual portfolio positioning and are subject to change.

### For marketing and information purposes by UBS. For global professional / qualified / institutional clients and investors and US retail clients and investors.

This document does not replace portfolio and fund-specific materials. Commentary is at a macro or strategy level and is not with reference to any registered or other mutual fund.

#### **Americas**

The views expressed are a general guide to the views of UBS Asset Management as of January 2023. The information contained herein should not be considered a recommendation to purchase or sell securities or any particular strategy or fund. Commentary is at a macro level and is not with reference to any investment strategy, product or fund offered by UBS Asset Management. The information contained herein does not constitute investment research, has not been prepared in line with the requirements of any jurisdiction designed to promote the independence of investment research and is not subject to any prohibition on dealing ahead of the dissemination of investment research. The information and opinions contained in this document have been compiled or arrived at based upon information obtained from sources believed to be reliable and in good faith. All such information and opinions are subject to change without notice. Care has been taken to ensure its accuracy but no responsibility is accepted for any errors or omissions herein. A number of the comments in this document are based on current expectations and are considered "forward-looking statements." Actual future results, however, may prove to be different from expectations. The opinions expressed are a reflection of UBS Asset Management's best judgment at the time this document was compiled, and any obligation to update or alter forward-looking statements as a result of new information, future events or otherwise is disclaimed. Furthermore, these views are not intended to predict or guarantee the future performance of any individual security, asset class or market generally, nor are they intended to predict the future performance of any UBS Asset Management account, portfolio or fund.

#### **EMEA**

The information and opinions contained in this document have been compiled or arrived at based upon information obtained from sources believed to be reliable and in good faith, but is not guaranteed as being accurate, nor is it a complete statement or summary of the securities, markets or developments referred to in the document. UBS AG and / or other members of the UBS Group may have a position in and may make a purchase and / or sale of any of the securities or other financial instruments mentioned in this document. Before investing in a product please read the latest prospectus carefully and thoroughly. Units of UBS funds mentioned herein may not be eligible for sale in all jurisdictions or to certain categories of investors and may not be offered, sold or delivered in the United States. The information mentioned herein is not intended to be construed as a solicitation or an offer to buy or sell any securities or related financial instruments. Past performance is not a reliable indicator of future results. The performance shown does not take account of any commissions and costs charged when subscribing to and redeeming units. Commissions and costs have a negative impact on performance. If the currency of a financial product or financial service is different from your reference currency, the return can increase or decrease as a result of currency fluctuations. This information pays no regard to the specific or future investment objectives, financial or tax situation or particular needs of any specific recipient. The details and opinions contained in this document are provided by UBS without any guarantee or warranty and are for the recipient's personal use and information purposes only. This document may not be reproduced, redistributed or republished for any purpose without the written permission of UBS AG. This document contains statements that constitute "forward-looking statements", including, but not limited to, statements relating to our future business development. While these forward-looking statements represent our judgments and future expectations concerning the development of our business, a number of risks, uncertainties and other important factors could cause actual developments and results to differ materially from our expectations.

#### UK

Issued in the UK by UBS Asset Management (UK) Ltd. Authorised and regulated by the Financial Conduct Authority.

#### APA

This document and its contents have not been reviewed by, delivered to or registered with any regulatory or other relevant authority in APAC. This document is for informational purposes and should not be construed as an offer or invitation to the public, direct or indirect, to buy or sell securities. This document is intended for limited distribution and only to the extent permitted under applicable laws in your jurisdiction. No representations are made with respect to the eligibility of any recipients of this document to acquire interests in securities under the laws of your jurisdiction. Using, copying, redistributing or republishing any part of this document without prior written permission from UBS Asset Management is prohibited. Any statements made regarding investment performance objectives, risk and/or return targets shall not constitute a representation or warranty that such objectives or expectations will be achieved or risks are fully disclosed. The information and opinions contained in this document is based upon information obtained from sources believed to be reliable and in good faith but no responsibility is accepted for any misrepresentation, errors or omissions. All such information and opinions are subject to change without notice. A number of comments in this document are based on current expectations and are considered "forward-looking statements". Actual future results may prove to be different from expectations and any unforeseen risk or event may arise in the future. The opinions expressed are a reflection of UBS Asset Management's judgment at the time this document is compiled and any obligation to update or alter forwardlooking statements as a result of new information, future events, or otherwise is disclaimed. You are advised to exercise caution in relation to this document. The information in this document does not constitute advice and does not take into consideration your investment objectives, legal, financial or tax situation or particular needs in any other respect. Investors should be aware that past performance of investment is not necessarily indicative of future performance. Potential for profit is accompanied by possibility of loss. If you are in any doubt about any of the contents of this document, you should obtain independent professional advice.

#### Australia

This document is provided by UBS Asset Management (Australia) Ltd, ABN 31 003 146 290 and AFS License No. 222605.

#### China

The securities may not be offered or sold directly or indirectly in the People's Republic of China (the "PRC"). Neither this document or information contained or incorporated by reference herein relating to the securities, which have not been and will not be submitted to or approved/verified by or registered with the China Securities Regulatory Commission ("CSRC") or other relevant governmental authorities in the PRC pursuant to relevant laws and regulations, may be supplied to the public in the PRC or used in connection with any offer for the subscription or sale of the Securities in the PRC. The securities may only be offered or sold to the PRC investors that are authorized to engage in the purchase of Securities of the type being offered or sold. PRC investors are responsible for obtaining all relevant government regulatory approvals/licenses, verification and/or registrations themselves, including, but not limited to, any which may be required from the CSRC, the State Administration of Foreign Exchange and/or the China Banking Regulatory Commission, and complying with all relevant PRC regulations, including, but not limited to, all relevant foreign exchange regulations and/or foreign investment regulations.

#### **Hong Kong**

This document and its contents have not been reviewed by any regulatory authority in Hong Kong. No person may issue any invitation, advertisement or other document relating to the Interests whether in Hong Kong or elsewhere, which is directed at, or the contents of which are likely to be accessed or read by, the public in Hong Kong (except if permitted to do so under the securities laws of Hong Kong) other than with respect to the Interests which are or are intended to be disposed of only to persons outside Hong Kong or only to "professional investors" within the meaning of the Securities and Futures Ordinance (Cap. 571) and the Securities and Futures (Professional Investor) Rules made thereunder.

#### Japan

This document is for informational purposes only and is not intended as an offer or a solicitation to buy or sell any specific financial products, or to provide any investment advisory/management services.

#### Korea

The securities may not be offered, sold and delivered directly or indirectly, or offered or sold to any person for re-offering or resale, directly or indirectly, in Korea or to any resident of Korea except pursuant to the applicable laws and regulations of Korea, including the Capital Market and Financial Investment Business Act and the Foreign Exchange Transaction Law of Korea, the presidential decrees and regulations thereunder and any other applicable laws, regulations or rules of Korea. UBS Asset Management has not been registered with the Financial Services Commission of Korea for a public offering in Korea nor has it been registered with the Financial Services Commission for distribution to non-qualified investors in Korea.

#### Malaysia

This document is sent to you, at your request, merely for information purposes only. No invitation or offer to subscribe or purchase securities is made by UBS Asset Management as the prior approval of the Securities Commission of Malaysia or other regulatory authorities of Malaysia have not been obtained. No prospectus has or will be filed or registered with the Securities Commission of Malaysia.

#### Singapore

This document has not been registered with the Monetary Authority of Singapore pursuant to the exemption under Section 304 of the SFA. Accordingly, this document may not be circulated or distributed, nor may the Securities be offered or sold, whether directly or indirectly, to any person in Singapore other than (i) to an institutional investor pursuant to Section 304 of the SFA.

#### Taiwan

This document and its contents have not been reviewed by, delivered to or registered with any regulatory or other relevant authority in the Republic of China (R.O.C.). This document is for informational purposes and should not be construed as an offer or invitation to the public, direct or indirect, to buy or sell securities. This document is intended for limited distribution and only to the extent permitted under applicable laws in the Republic of China (R.O.C.). No representations are made with respect to the eligibility of any recipients of this document to acquire interests in securities under the laws of the Republic of China (R.O.C.).

Source for all data and charts (if not indicated otherwise): UBS Asset Management.



www.ubs.com/am-linkedin

AMT-3496

© UBS 2023. The key symbol and UBS are among the registered and unregistered trademarks of UBS. All rights reserved. www.ubs.com/am

