# Macro Monthly

For global professional / qualified / institutional clients and investors and US individual investors.
For marketing purposes.

UBS Asset Management | Economic insights and asset class attractiveness

December 2022



**Evan Brown** Head of Multi-Asset Strategy Investment Solutions



**Luke Kawa**Director
Investment Solutions

## Job market resilience could prolong the late-cycle

So far this year, the US Federal Reserve has raised rates over six straight meetings by a total of 375 bps. Assuming the Fed follows through with an expected 50 basis points hike in December, it will have delivered the most cumulative tightening in any calendar year since 1980. The speed and magnitude of rate hikes is, by design, weighing on the US economy in order to bring inflation down.

Amid this backdrop, over 75% of fund managers think a recession is likely over the next 12 months – a level roughly on par with peak pessimism during the global financial crisis in 2009 and the COVID-19 pandemic in 2020.

While a recession is a very real possibility, investors may be surprised by the resilience of the global economy – even with such a sharp tightening in financial conditions. The labor market will certainly cool, but healthy household balance sheets should continue to support spending in the services sector . Moreover, some of the major drags on the world economy emanating from Europe and China are poised to get better, not worse, between now and the end of Q1 2023.

Avoiding a recession would clearly be good news; however, it would not signal an all-clear for risk assets. A more resilient economy may also mean central banks need to do more, not less, in order to get inflation durably back to target. And this raises the risks of a harder landing down the road. But, in our view, it is too early to pre-position for very negative economic outcomes. A longer-lasting late cycle environment can persist for some time, and investors will have to be flexible and discerning in 2023 given these potential dynamics.

#### The Fed vs. the US labor market

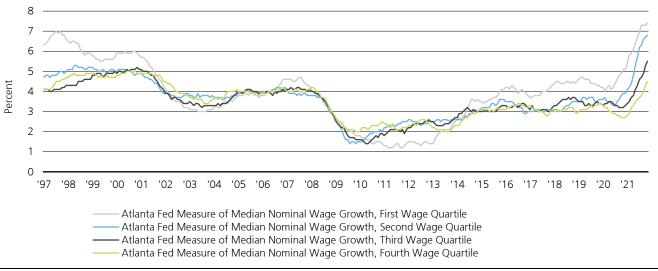
To best understand US economic dynamics, it is necessary to break down the US labor market into lower and higher income cohorts. Lower wage employees, who are disproportionately employed in the service sector, are experiencing very strong wage growth (Exhibit 1). This is happening in large part because higher income workers still have a lot of excess savings, which they are ready and more than willing to spend in the service sector. While high earners have a lower marginal propensity to consume (that is, they spend a smaller percentage of their income compared to lower earners), they also account for the lion's share of total consumption (Exhibit 2).

It is the Fed's job to cool this situation down, and make sure it doesn't turn into a wageprice spiral. The Fed's tightening of financial conditions has meant some progress in



<sup>&</sup>lt;sup>1</sup>Bank of America Global Research November 2022 Global Fund Manager Survey, Nov. 12, 2022.

Exhibit 1: Income growth is strongest among the lowest earners



Source: Macrobond, Atlanta Federal Reserve. Data as of October 31, 2022.

slowing aggregate labor income, cooling the housing market and bringing down goods consumption. But the service spending dynamics mentioned above are unique to this COVID-19-driven cycle and arguably tougher to break. We believe this means the US economy (and earnings) probably don't fall off as sharply as many are projecting, and, however, also the Fed will need to keep rates higher for longer.

In the meantime, China is signaling the relaxation of zero-COVID-19 measures, even in the face of elevated case counts. In our view, this suggests a commitment to such a shift in policy, which should allow for a boost in consumption. The process is unlikely to play out in a straight line, but the direction of travel seems pretty clear, to us. Our confidence that the bottom is in for China is fortified since these adjustments to COVID-19 policy are taking place in tandem with the most comprehensive support for the property sector to date. A rebounding China may provide a needed boost as developed economies slow, but will also likely lead to higher commodity prices. This too may make it difficult for the Fed and other central banks to back off too quickly.

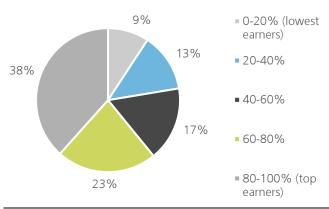
#### **Asset allocation**

Macro and cross-asset volatility are unlikely to fade away along with the calendar year. And the distribution of outcomes remains much wider than investors became accustomed to in the previous cycle. Our focus is therefore on positioning over the coming months as opposed to the coming year, and we are ready to pivot as the business cycle evolves. Going into 2023, we expect global equities at an index level to remain range-bound. They will likely be capped to the upside by the Fed's desire to keep financial conditions from easing too much. However, we expect some cushion on the downside from a resilient economy and rebounding China. The relative value opportunity set across global equities appears fertile. Financials and energy are our preferred sectors. This is because we believe cyclically-oriented positions should perform if what appears to be overstated pessimism on global growth fades in the face of resilient economic data. Activity

surprising to the upside and a higher-for-longer rate outlook should benefit value stocks relative to growth, in our view – particularly as profit estimates for inexpensive companies are holding up well relative to their pricier peers. On a regional basis, Japan is buoyed by a rare combination of accommodative monetary and fiscal stimulus.

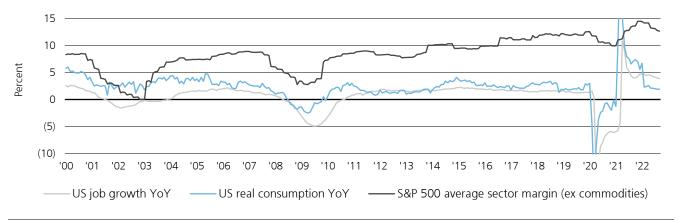
We are neutral on government bonds. The Fed is likely to be slow in ending or reversing its hiking cycle as long as the US labor market bends but does not break, while signs that overall inflation has peaked may reduce the odds of overtightening. However, price pressures are likely to remain stubbornly high — a side effect of a US labor market that refuses to crack. China's reopening should fuel a pick-up in domestic oil demand, offsetting some of the downward pressure on inflation from goods prices. In credit , US and European investment grade bond yields look increasingly attractive as a balance between a potentially resilient economy and more range-bound government bond yields.

Exhibit 2: Share of US consumption by income quintile, 2021



Source: UBS-AM, Macrobond. Data as of December 31, 2021. US BLS, Consumer Expenditure Survey, Expenditures, Total Average Annual Expenditures, Total, Quintiles of Income Before Taxes, USD.

S&P 500 margins tend to be positive correlated with job, spending growth



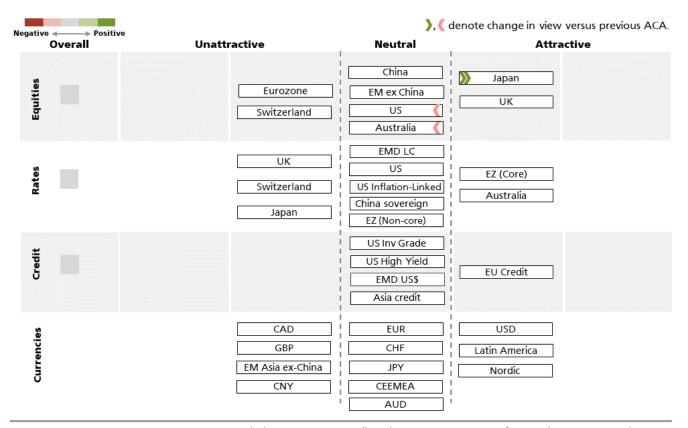
Source: UBS-AM, Macrobond. Data as of October 31, 2022.

We see commodities as attractive both on an outright basis and for the hedging role they serve in multi-asset portfolios. Already low inventories can continue to shrink in an environment of slowing growth so long as supply remains constrained – as is the case across most key commodity markets. Securing sufficient access to energy is not a problem that will be solved at the end of this winter – and may grow more intense as Chinese demand increases if mobility restrictions are removed. In addition, commodities have a track record of strong performance during months when stocks and bonds suffer meaningful declines.

In currencies, we believe we have moved from a strong, trending US dollar to more of a rangebound trade in USD. Our catalysts for a broad turn in the dollar are for the Fed to stop hiking interest rates, China's zero-COVID-19 policy to end, and energy pressures in Europe stemming from Russia's invasion of Ukraine to subside. None of these have fully happened yet, but all three appear to be getting closer. A more rangebound dollar coupled with a global economy that is still growing, but slowing, could provide a very positive backdrop for high carry, commodity-linked currencies. We prefer the Brazilian real and Mexican peso.

#### Asset class attractiveness (ACA)


The chart below shows the views of our Asset Allocation team on overall asset class attractiveness as of 29 November 2022. The colored squares on the left provide our overall signal for global equities, rates, and credit. The rest of the ratings pertain to the relative attractiveness of certain regions within the asset classes of equities, rates, credit and currencies. Because the ACA does not include all asset classes, the net overall signal may be somewhat negative or positive.



Source: UBS Asset Management Investment Solutions Macro Asset Allocation Strategy team as of November 29, 2022. Views, provided on the basis of a 3-12 month investment horizon, are not necessarily reflective of actual portfolio positioning and are subject to change.



Asset Class	Overall/ relative signal	UBS Asset Management's viewpoint
Global Equities	•	<ul> <li>In our view, equities are likely to remain in a volatile range – and we are closer to the top of that range than the bottom. Stocks remain expensive versus bonds based on the equity risk premium, and earnings as well as revenue estimates are biased lower from here, in our view.</li> <li>However, sentiment and positioning appear extremely depressed, and the resilience in economic conditions as inflation rolls over with may be a sufficient catalyst for a squeeze upwards in global equities.</li> <li>We think investors are overly pessimistic in presuming a recession is imminent. As such, we prefer inexpensive, cyclically-oriented regions like Japan and sectors like financials and energy.</li> </ul>
US Equities		<ul> <li>American stocks are more acyclical and tend to outperform when global growth is decelerating.</li> <li>US growth is likely to hold up better than other major developed markets.</li> <li>However, US equities continue to command premium valuations, which may drag on relative performance if expectations for the Federal Reserve's terminal policy rate this cycle increase further.</li> <li>Broad US dollar strength has been a material drag on profit expectations for US stocks versus other developed market indexes.</li> </ul>
Ex-US Developed market Equities		<ul> <li>Non-US developed market equities are attractively valued but also highly cyclical. There is a lot of variation between DM equity markets based on differing domestic policy stances and degrees of vulnerability to external headwinds.</li> <li>Japanese stocks are buoyed by a relatively rare combination of monetary and fiscal stimulus.</li> <li>European equities are still vulnerable despite a reduced risk of left-tail outcomes this winter. The likely hit to earnings from an economic downturn caused by energy shortages has not been fully priced in, in our view.</li> </ul>
Emerging Markets (EM) Equities (ex-China)		<ul> <li>We prefer EM markets with the strongest linkages to commodities based on our expectation that supply will remain constrained in the near term and that the stabilization of growth in China will buoy commodity demand.</li> <li>Brazil is our most preferred market in EM. Valuations are attractive, relative performance has room to catch up to the strong appreciation in commodities over the past two years, and the BCB has tightened policy sufficiently to control inflation, which affords them more flexibility to respond to any growth slowdown with interest rate cuts.</li> </ul>
China Equities		<ul> <li>China's economic recovery remains constrained by zero-COVID policies and enduring softness in the property market. Importantly, Chinese leadership is turning in a more pro-growth direction on each of these fronts.</li> <li>Following the National Party Congress, China provided a signal that zero-COVID-19 measures will be relaxed going forward. This process is likely to be bumpy, but the direction of travel – towards pre-pandemic norms – is clear, in our view.</li> <li>There has also been a more thorough support for the property market, including loan guarantees for developers, funds to complete stalled projects, and a meaningful increase in credit made available by major banks.</li> <li>In the near term, activity is likely to remain sluggish because of the rapid growth in COVID-19 cases, but on a forward-looking basis the outlook for China is improving materially. However, much of China's rebound will be services-centric, and therefore unlikely to produce large positive spillovers for real activity elsewhere.</li> <li>We are closely monitoring geopolitical tensions between US and China, as these carry left-tail risks to both operating performance and valuations.</li> </ul>
Global Duration		<ul> <li>Long-term bond yields should be rangebound due to the combination of enduring recession risks, sticky-high inflationary pressures, and US labor market resilience.</li> <li>Central banks' commitment to tightening – albeit at a slower pace – should drive even more flattening of yield curves.</li> </ul>



Asset Class	Overall/ relative signal	UBS Asset Management's viewpoint
US Bonds		<ul> <li>US Treasuries remain the world's preeminent safe haven and top source of risk-free yield. The Federal Reserve is poised to take rates to restrictive territory in order to quell inflationary pressures, even if this damages the labor market and puts the expansion in jeopardy. In our view, the Fed will soon slow down the pace of tightening on signs that core inflation has peaked, but the bar to stop hikes completely will require more slowing of inflation that is broad-based (in both goods and services) and corroborated by a cooling off of the job market.</li> <li>The enduring strength of the domestic jobs market is the critical US-centric downside risk to Treasuries. The lack of softening across many labor market metrics despite aggressive tightening, relatively elevated energy prices, and the retrenchment in global factory activity is putting the Federal Reserve on a path to keep interest rates higher for longer.</li> </ul>
Ex-US Developed-market Bonds		<ul> <li>Outside the US, the threats of stagflation and recession are more pronounced. The European Central Bank rapidly exited negative interest rate policy and is poised to deliver additional hikes through Q1 2023. A new tool – the Transmission Protection Instrument – aims to compress unwarranted widening in periphery spreads relative to the core via asset purchases in order to increase the scope for rate increases.</li> <li>The Bank of England's intervention in gilt markets, along with a change in political leadership, has meaningfully curbed left-tail risks to UK debt. However, the BOE has already pivoted back to asset sales and is expected to deliver the most tightening over the next year among developed-market central banks.</li> <li>The Bank of Japan's policy of yield curve control undermines the utility of much of this market for now. Maturities beyond the 10-year point may be vulnerable should the persistence of inflation or needed central bank tightening drive even more repricing of global duration.</li> </ul>
US Investment Grade (IG) Corporate Debt		<ul> <li>US IG all-in yields have become much more attractive given the year-to-date rise in risk-free rates as well as widening spreads. However, there are two-sided risks: bond yields could rise further if expectations for the Federal Reserve's terminal rate are too low (a dynamic which could also be accompanied by wider spreads), or if recession is more imminent than we anticipate and substantial spread widening ensues.</li> </ul>
US HY Corporate Debt		<ul> <li>High yield spreads have widened materially year-to-date. However, spreads are not close to levels that prevailed at the peak of growth scares in 2011 and early 2016. Global recession risks are as high now as they were during those periods.</li> </ul>
Emerging Markets Debt US dollar Local currency	:	<ul> <li>We have a neutral view on emerging market dollar-denominated bonds due to the balance of carry opportunity and duration risk, which are offset by downside risks to growth.</li> <li>A more positive carry backdrop for EM local bonds following rate hikes delivered well before developed-market central banks has increased the resilience of this asset class even in the face of aggressive global tightening.</li> </ul>
China Sovereign		<ul> <li>Chinese bonds have been moving from a high yielder among major economies to a low yielder, diminishing the attractiveness of government bonds somewhat. However, the appeal of Chinese government bonds is bolstered by their defensive characteristics, which are not shared by much of the EM universe, as well as their low beta to global bond indices. We believe monetary easing and subdued domestic inflation should prevent any sustained upward pressure on yields.</li> </ul>
Currency		<ul> <li>We have moved from a strong, trending US dollar regime to a more rangebound USD environment. The catalysts for major USD depreciation (Fed tightening cycle over, fading energy pressures on Europe, and China's zero-COVID policy to end) are starting to take shape, though none has fully played out yet. Some EMFX, like BRL, are poised to outperform cyclical Asian currencies and select G10 commodity exporters given attractive carry.</li> </ul>

Source: UBS Asset Management. As of November 29, 2022. Views, provided on the basis of a 3-12 month investment horizon, are not necessarily reflective of actual portfolio positioning and are subject to change.

### For marketing and information purposes by UBS. For global professional / qualified / institutional clients and investors and US retail clients and investors.

This document does not replace portfolio and fund-specific materials. Commentary is at a macro or strategy level and is not with reference to any registered or other mutual fund.

#### **Americas**

The views expressed are a general guide to the views of UBS Asset Management as of November 2022. The information contained herein should not be considered a recommendation to purchase or sell securities or any particular strategy or fund. Commentary is at a macro level and is not with reference to any investment strategy, product or fund offered by UBS Asset Management. The information contained herein does not constitute investment research, has not been prepared in line with the requirements of any jurisdiction designed to promote the independence of investment research and is not subject to any prohibition on dealing ahead of the dissemination of investment research. The information and opinions contained in this document have been compiled or arrived at based upon information obtained from sources believed to be reliable and in good faith. All such information and opinions are subject to change without notice. Care has been taken to ensure its accuracy but no responsibility is accepted for any errors or omissions herein. A number of the comments in this document are based on current expectations and are considered "forward-looking statements." Actual future results, however, may prove to be different from expectations. The opinions expressed are a reflection of UBS Asset Management's best judgment at the time this document was compiled, and any obligation to update or alter forward-looking statements as a result of new information, future events or otherwise is disclaimed. Furthermore, these views are not intended to predict or guarantee the future performance of any individual security, asset class or market generally, nor are they intended to predict the future performance of any UBS Asset Management account, portfolio or fund.

#### **EMEA**

The information and opinions contained in this document have been compiled or arrived at based upon information obtained from sources believed to be reliable and in good faith, but is not guaranteed as being accurate, nor is it a complete statement or summary of the securities, markets or developments referred to in the document. UBS AG and / or other members of the UBS Group may have a position in and may make a purchase and / or sale of any of the securities or other financial instruments mentioned in this document. Before investing in a product please read the latest prospectus carefully and thoroughly. Units of UBS funds mentioned herein may not be eligible for sale in all jurisdictions or to certain categories of investors and may not be offered, sold or delivered in the United States. The information mentioned herein is not intended to be construed as a solicitation or an offer to buy or sell any securities or related financial instruments. Past performance is not a reliable indicator of future results. The performance shown does not take account of any commissions and costs charged when subscribing to and redeeming units. Commissions and costs have a negative impact on performance. If the currency of a financial product or financial service is different from your reference currency, the return can increase or decrease as a result of currency fluctuations. This information pays no regard to the specific or future investment objectives, financial or tax situation or particular needs of any specific recipient. The details and opinions contained in this document are provided by UBS without any guarantee or warranty and are for the recipient's personal use and information purposes only. This document may not be reproduced, redistributed or republished for any purpose without the written permission of UBS AG. This document contains statements that constitute "forward-looking statements", including, but not limited to, statements relating to our future business development. While these forward-looking statements represent our judgments and future expectations concerning the development of our business, a number of risks, uncertainties and other important factors could cause actual developments and results to differ materially from our expectations.

#### UK

Issued in the UK by UBS Asset Management (UK) Ltd. Authorised and regulated by the Financial Conduct Authority.

#### APAC

This document and its contents have not been reviewed by, delivered to or registered with any regulatory or other relevant authority in APAC. This document is for informational purposes and should not be construed as an offer or invitation to the public, direct or indirect, to buy or sell securities. This document is intended for limited distribution and only to the extent permitted under applicable laws in your jurisdiction. No representations are made with respect to the eligibility of any recipients of this document to acquire interests in securities under the laws of your jurisdiction. Using,

copying, redistributing or republishing any part of this document without prior written permission from UBS Asset Management is prohibited. Any statements made regarding investment performance objectives, risk and/or return targets shall not constitute a representation or warranty that such objectives or expectations will be achieved or risks are fully disclosed. The information and opinions contained in this document is based upon information obtained from sources believed to be reliable and in good faith but no responsibility is accepted for any misrepresentation, errors or omissions. All such information and opinions are subject to change without notice. A number of comments in this document are based on current expectations and are considered "forward-looking statements". Actual future results may prove to be different from expectations and any unforeseen risk or event may arise in the future. The opinions expressed are a reflection of UBS Asset Management's judgment at the time this document is compiled and any obligation to update or alter forwardlooking statements as a result of new information, future events, or otherwise is disclaimed. You are advised to exercise caution in relation to this document. The information in this document does not constitute advice and does not take into consideration your investment objectives, legal, financial or tax situation or particular needs in any other respect. Investors should be aware that past performance of investment is not necessarily indicative of future performance. Potential for profit is accompanied by possibility of loss. If you are in any doubt about any of the contents of this document, you should obtain independent professional advice.

#### Australia

Confidential. For Professional/Institutional Investors only. Not for Retail distribution.

#### Disclaimer:

This document is intended to provide general information only and has been provided by UBS Asset Management (Australia) Ltd (ABN 31 003 146 290) (AFS Licence No. 222605).

For professional/institutional investors only. This document and its contents have not been reviewed by, delivered to or registered with any regulatory or other relevant authority in any jurisdiction. This document is for informational purposes and should not be construed as an offer or invitation to the public, direct or indirect, to buy or sell securities. This document is intended for limited distribution and only to the extent permitted under applicable laws in any jurisdiction. No representations are made with respect to the eligibility of any recipients of this document to acquire interests in securities under the laws of any jurisdiction.

Using, copying, redistributing or republishing any part of this document without prior written permission from UBS Asset Management is prohibited. Any statements made regarding investment performance objectives, risk and/or return targets shall not constitute a representation or warranty that such objectives or expectations will be achieved or risks are fully disclosed. The information and opinions contained in this document is based upon information obtained from sources believed to be reliable and in good faith but no responsibility is accepted for any misrepresentation, errors or omissions. All such information and opinions are subject to change without notice. A number of comments in this document are based on current expectations and are considered "forward-looking statements". Actual future results may prove to be different from expectations and any unforeseen risk or event may arise in the future. The opinions expressed are a reflection of UBS Asset Management's judgment at the time this document is compiled and any obligation to update or alter forwardlooking statements as a result of new information, future events, or otherwise is disclaimed.

You are advised to exercise caution in relation to this document. The information in this document does not constitute advice and does not take into consideration your investment objectives, legal, financial or tax situation or particular needs in any other respect. Investors should be aware that past performance of investment is not necessarily indicative of future performance. Potential for profit is accompanied by possibility of loss. If you are in any doubt about any of the contents of this document, you should obtain independent professional advice.

Source for all data and charts (if not indicated otherwise): UBS Asset Management. © UBS 2022.

The key symbol and UBS are among the registered and unregistered trademarks of UBS. All rights reserved.

#### China

For eligible investors under the relevant laws and regulations of the People's Republic of China ("PRC") only. This document and its contents have not been reviewed by, delivered to or registered with any regulatory or other relevant authority in the PRC. This document is for informational purposes and should not be construed as an offer or invitation to the public, direct or indirect, to buy or sell securities. This document is intended for limited distribution and only to the extent permitted under applicable laws in the PRC. No representations are made with respect to the eligibility of any recipients of this document to acquire interests in securities under the laws of the PRC. The securities or products mentioned herein may only be permitted to be offered to approved PRC investors and/or eligible investors under the relevant PRC laws and regulations. The relevant PRC investors shall obtain applicable approvals/licenses/registrations from the relevant authorities (if applicable), and comply with the relevant laws and regulations.

#### Hong Kong

This document and its contents have not been reviewed by any regulatory authority in Hong Kong. No person may issue any invitation, advertisement or other document relating to the Interests whether in Hong Kong or elsewhere, which is directed at, or the contents of which are likely to be accessed or read by, the public in Hong Kong (except if permitted to do so under the securities laws of Hong Kong) other than with respect to the Interests which are or are intended to be disposed of only to persons outside Hong Kong or only to "professional investors" within the meaning of the Securities and Futures Ordinance (Cap. 571) and the Securities and Futures (Professional Investor) Rules made thereunder.

#### Japan

This document is for informational purposes only and is not intended as an offer or a solicitation to buy or sell any specific financial products, or to provide any investment advisory/management services.

#### Korea

The securities may not be offered, sold and delivered directly or indirectly, or offered or sold to any person for re-offering or resale, directly or indirectly, in Korea or to any resident of Korea except pursuant to the applicable laws and regulations of Korea, including the Capital Market and Financial Investment Business Act and the Foreign Exchange Transaction Law of Korea, the presidential decrees and regulations thereunder and any other applicable laws, regulations or rules of Korea. UBS Asset Management has not been registered with the Financial Services Commission of Korea for a public offering in Korea nor has it been registered with the Financial Services Commission for distribution to non-qualified investors in Korea.

#### Malaysia

This document is sent to you, at your request, merely for information purposes only. No invitation or offer to subscribe or purchase securities is made by UBS Asset Management as the prior approval of the Securities Commission of Malaysia or other regulatory authorities of Malaysia have not been obtained. No prospectus has or will be filed or registered with the Securities Commission of Malaysia.

#### **Singapore**

Confidential. For Professional/Institutional Investors only. Not for Retail distribution.

#### Disclaimer

For professional/institutional investors only. This document and its contents have not been reviewed by, delivered to or registered with any regulatory or other relevant authority in any jurisdiction. This document is for informational purposes and should not be construed as an offer or invitation to the public, direct or indirect, to buy or sell securities. This document is intended for limited distribution and only to the extent permitted under applicable laws in any jurisdiction. No representations are made with respect to the eligibility of any recipients of this document to acquire interests in securities under the laws of any jurisdiction.

Using, copying, redistributing or republishing any part of this document without prior written permission from UBS Asset Management (Singapore) Ltd. is prohibited. Any statements made regarding investment performance objectives, risk and/or return targets shall not constitute a representation or warranty that such objectives or expectations will be achieved or risks are fully disclosed. The information and opinions contained in this document is based upon information obtained from sources believed to be reliable and in good faith but no responsibility is accepted for any misrepresentation, errors or omissions. All such information and opinions are subject to change without notice. A number of comments in this document are based on current expectations and are considered "forward-looking statements" Actual future results may prove to be different from expectations and any unforeseen risk or event may arise in the future. The opinions expressed are a reflection of UBS Asset Management (Singapore) Ltd's judgment at the time this document is compiled and any obligation to update or alter forward-looking statements as a result of new information, future events, or otherwise is disclaimed.

You are advised to exercise caution in relation to this document. The information in this document does not constitute advice and does not take into consideration your investment objectives, legal, financial or tax situation or particular needs in any other respect. Investors should be aware that past performance of investment is not necessarily indicative of future performance. Potential for profit is accompanied by possibility of loss. If you are in any doubt about any of the contents of this document, you should obtain independent professional advice. Source for all data and charts (if not indicated otherwise): UBS Asset Management (Singapore) Ltd. (UEN 199308367C )

© UBS 2022. The key symbol and UBS are among the registered and unregistered trademarks of UBS. All rights reserved.

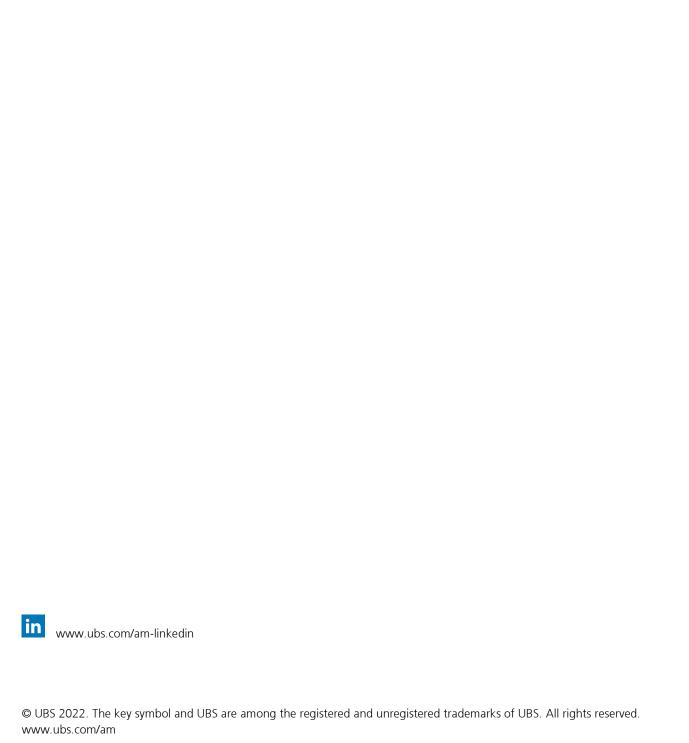
This document has not been registered with the Monetary Authority of Singapore pursuant to the exemptions under Sections 304 and 305 of the SFA. Accordingly, this document may not be circulated or distributed, nor may the Securities be offered or sold, whether directly or indirectly, to any person in Singapore other than (i) to an institutional investor pursuant to Section 304 of the SFA, (ii) to a relevant person (as defined in Section 305(5) of the SFA) pursuant to Section 305(1), and in accordance with the conditions specified in Section 305 of the SFA, and where applicable, the conditions specified in Regulation 3 of the Securities and Futures (Classes of Investors) Regulations 2018 or (iii) otherwise pursuant to, and in accordance with the conditions of, any other applicable provision of the SFA.

#### Taiwan

This document and its contents have not been reviewed by, delivered to or registered with any regulatory or other relevant authority in the Republic of China (R.O.C.). This document is for informational purposes and should not be construed as an offer or invitation to the public, direct or indirect, to buy or sell securities. This document is intended for limited distribution and only to the extent permitted under applicable laws in the Republic of China (R.O.C.). No representations are made with respect to the eligibility of any recipients of this document to acquire interests in securities under the laws of the Republic of China (R.O.C.).

Source for all data and charts (if not indicated otherwise): UBS Asset Management.





**UBS**